

# Tons of Newsletter

Home to the Fall Session of the Raleigh Dart League for week #14, Wednesday, November 8, 2017 Issue #JK702  
The "It's Pretty Interesting How Much Some Of Our Children Have Turned Into Trash-Trailing Slugs" Edition

## THIS WEEK'S SCORESHEET RETURNS

PLEASE, PLEASE, PLEASE, mail me your scoresheet as quickly as possible this week. If you don't mail me your scoresheet on time, you could receive a scoresheet late mail-in penalty which may affect tournament seedings and would force me to make several phone calls in a huge hurry to re-locate teams in their tourney matches. That would not please me, and would not please the teams that are re-located. The easiest way to avoid this whole mess would be to scan or fax your scoresheet Thursday, or Friday morning at the latest. But you could also mail it Thursday and I would receive your scoresheet no later than Saturday and there would be no problem. Thanks.

### DIVISIONAL TOURNAMENT REMINDERS!!!!!!

- **Tournament matches start at 7:00 p.m.!!! Plan accordingly!**
- **In the tournament, failure to field at least 4 players by 7:15 p.m. will result in forfeit of the match. (Note: teams are not allowed until the 8:15 p.m. time used in the regular season.)**
- **NO MATCHES ARE ALLOWED TO CHANGE VENUE!!!!**
- **Relocated matches will be ruled double forfeits!!**
- All points are decided in a best-of-three format (except 1001).
- ADO rules on diddles = winner of the coin toss determines throwing order in the 1st game, loser of first game decides in 2nd game, loser of original coin toss decides in 3rd game.
- EMAIL ME (OR TEXT ME) THE WINNING SCORE!

### TOURNAMENT TONS NOTE

There will only be one Tournament Tons of Newsletter, so hang on to the one you get next week for all 3 matches!

**Just announced!** The **Fall 2017 banquet** will be held at **The Upper Deck** on Harrison Ave., **Sat., December 9th!!!**

The party starts at 11:30 a.m., and will progress through food, awards, our standard "top-bottom" blind draw, etc. Your dues paid for the party - you might as well show up and enjoy, right?

### RDL TRIVIA

Last week's question: *The new RDL Board, with a couple new volunteers taking office, will take their spots after this season. All five elected officers ran unopposed, a situation that has become a bit commonplace as our league has settled into relying on the time/effort generosity of the same people year after year. In light of this, I ask you: When was the last time that an RDL election ballot actually contained more than one candidate for even one office?*

The answer: This year's election was the ninth consecutive time that the annual ballot had no offices with more than one candidate. Back in 2009, there were two candidates for the position of Rules & Grievances Director, with incumbent Thom Dunn defeating Cathy Moeschet (who had actually served as the Membership Director for 11 seasons years earlier). That 2009 election was also the only time since 2006 that people ran against each other for an office, after it had been pretty common in the late 1990s and early 2000s.

This week's question: (the last of the season) **What is the greatest number of consecutive team match wins (in any division) any RDL member has had to start his/her time in our league? (or, in other words, the longest team winning streak to start a player's RDL career)**

### MINIMUM GAME REQUIREMENTS

Please do not forget that there are minimum numbers of games required in order to win awards for singles win percentage and all-star point average. These minimums are printed on page 4 of every issue of the Tons, so not being aware of them is your own fault. Make sure that any members of your team that are in the running for either of these awards play enough games if they are interested in trying to win either of those categories. [And please note that minimums for players on teams that received forfeit wins are lowered accordingly for both singles win percentages and all-star point averages. See page 4.]

### ALSO DON'T FORGET...

...that each team member must play in 4 matches during the season to participate in the tournament. That number is 4 matches for all teams in all divisions, regardless of forfeits, byes, dropped teams, or whatever. You simply must throw in 4 matches. Four. No more... just four.

### RDL HEADLINES

- "Leaguewide": still 4 undefeated teams so far (the only winless ones are the two removed teams); no G SCKt award this time?
- "A" Division: Element gets by Fringe to clinch its 24th A div. title in the team's 30-season existence; Appetite thumps Dead Beats, clinch 2nd; Alcohol dumps Alliance, clearly stays in A
- "B" Division: Methodical falls, Dartistic wins, and the whole thing leads to the match of the season in the RDL; Niners run past Kiss My, leapfrog them into the current 3rd place slot
- "C" Division: Flightmare drills McDart Face in doubles, giving McGavin a last shot at the top-two; Fire escapes the Cheapies in 1001, avoids the messy pile-fight of 5-8s trying to avoid 7th
- "D" Division: Bandits squeak past Pat's Blue, clinching the div. for themselves and creating a great head-to-head tangle for #2 spot; Rangers top Machine, could still get out of bottom-2
- "E" Division: WINNAU does what it can in taking out Death Throw, now has to wait and see if that same victim will help them; Game trails Kings after singles, then takes all 6 doubles
- "F" Division: Scorekeeper and Inappropriate win, and both run past Reefers in the standings in the race for 2nd; but is it still the Reefers who are considered the favorites in that race?
- "G" Division: Walking gets the big win over Bulls Up!, now has to hope Is It In? can match their big night; Cold Blooded pulls in a critical win over Nightmare, maybe jumping over 2 teams
- "H" Division: Wow, 7 of the 12 sets played in H last week were 6-0 sweeps, including 5 of the 6 doubles sets; Just A Bit and Ballistic post giant wins on way to their 2nd place showdown

Are you here looking for the lyrics quiz? Try page 6. The traditional week 14 giant-size lyrics quiz is there, along with some other important reminders and the RDL trivia item. There are also some columns on page 5, and a bunch of the usual stuff throughout the rest of the pages.

**DIVISIONAL TEAM STANDINGS and MATCH RESULTS FROM WEEK 13 (11/1/17)**

(Home team listed second in each match.)

		<u>W</u>	<u>L</u>	<u>Pts.</u>	<u>Teams</u>	<u>Score</u>	<u>301</u>	<u>SCkt</u>	<u>DCkt</u>	<u>501</u>	<u>1001</u>	<u>ASPs</u>	<u>Short-handed?</u>	<u>Penalties</u>
<b>"A" Division</b>	♣ The Cardiac Element ♣	11	0	204	Element	16	4	4	6	2	-	40.5	-	-
	♣ Appetite for Destruction	10	1	168	Fringe	8	2	2	0	4	-	17.5	-	-
	3 Dead Beats	7	4	133	Dead Beats	7	2	1	2	2	-	25.0	-	-
	4 Lunatic Fringe	4	7	118	Appetite	17	4	5	4	4	-	34.0	-	-
	5 Alcohol Related	4	8	119	Alcohol	14	4	4	2	4	-	23.0	-	-
	♣ Brass Monkeys	2	9	86	Alliance	10	2	2	4	2	-	16.5	-	-
	♣ North Raleigh Alliance	1	10	98	Monkeys	-		(BYE)			-	-	-	-
	<b>"B" Division</b>	♣ Dartistic Expression	10	3	186	Methodical	12	4	2	2	4	L	10.5	-
♣ Methodical Madness		10	3	169	Menace	12	2	4	4	2	W	7.0	-	-
3 Nine Lives		7	6	171	Dartistic	18	4	4	6	4	-	19.5	-	-
4 Kiss My Bulls		7	6	154	Bunkers	6	2	2	0	2	-	5.5	Yes	-
5 Menace 2 Sobriety		6	7	139	Kiss My	9	3	2	2	2	-	14.0	-	-
6 Thursday's Suck		6	7	136	Nine Lives	15	3	4	4	4	-	14.5	-	-
7 The Bunkers		5	8	138	Rif Raf	8	2	1	2	3	-	14.5	2 short	-
♣ Rif Raf		1	12	112	Thursday's	13	3	4	4	2	-	13.0	-	-
<b>"C" Division</b>	♣ Flightmare ♣	13	0	211	McDart Face	8	4	2	2	0	-	14.5	-	-
	2 Darty McDart Face	8	5	172	Flightmare	16	2	4	4	6	-	15.5	-	-
	3 Shooter McGavin	8	5	163	Cork	7	3	2	2	0	-	7.0	-	-
	4 Fire For Effect Again	7	6	129	McGavin	17	3	4	4	6	-	9.0	-	-
	5 Long Shafts	5	8	152	Fire	12	2	4	2	4	W	8.5	-	-
	6 Cheap Shots	5	8	144	Cheap Shots	12	4	2	4	2	L	5.5	Yes	-
	7 Pop That Cork!	5	8	139	Ghosts	6	3	1	0	2	-	7.5	-	-
	♣ Ghosts of Our Former Selves	1	12	90	Long Shafts	18	3	5	6	4	-	13.5	-	-
<b>"D" Division</b>	♣ One Armed Bandits ♣	10	1	154	Pat's Blue	11	3	4	2	2	-	10.0	-	-
	2 Pat's Blue Ribbon	7	4	143	Bandits	13	3	2	4	4	-	7.0	-	-
	3 Dysfunctional Outlaws	6	5	144	Dysfunctional	10	5	1	2	2	-	8.5	-	-
	4 Armed and Hammered	5	6	115	Armed	13	1	5	3	4	-	9.0	Yes	-
	5 Hump Day!	5	6	111	Machine	11	3	2	2	4	-	7.0	-	-
	♣ Red-eye Rangers	4	8	125	Rangers	13	3	4	4	2	-	12.0	-	-
	♣ Sharky's Machine	2	9	112	Hump Day!	-		(BYE)			-	-	-	-
	<b>"E" Division</b>	♣ WINNAU	10	2	174	Death Throw	8	4	2	2	0	-	10.0	-
♣ Inglourious Darters		9	2	172	WINNAU	16	2	4	4	6	-	6.5	-	-
3 Death Throw		5	6	127	Sofa Kings	7	3	4	0	0	-	7.5	-	-
4 Game of Throws		5	6	120	Game	17	3	2	6	6	-	8.5	-	-
5 Shark Shooters		4	7	103	Coaching	12	4	2	2	4	L	9.5	-	-
6 Coaching Tom Seaver		3	8	114	Sharks	12	2	4	4	2	W	6.5	-	-
7 Sofa Kings		3	8	96	Inglourious	-		(BYE)			-	-	-	-
<b>"F" Division</b>		♣ Bull Hunters ♣	11	0	179	Reefers	6	3	1	2	0	-	3.0	-
	2 Don't Hit The Scorekeeper	7	5	105	Hunters	18	3	5	4	6	-	11.0	-	-
	3 Something Inappropriate	6	5	144	Scorekeeper	14	3	1	6	4	-	9.5	-	-
	4 Coral Reefers	6	5	120	Gretzky	10	3	5	0	2	-	8.5	-	-
	5 Show Me Your Tips	5	6	136	Inappropriate	15	2	3	4	6	-	12.5	-	-
	6 Wayne Gretzky	4	7	117	Show Me	9	4	3	2	0	-	13.0	in DCkt(?) only	-
	♣ Plumber's Quacks	0	11	71	Quacks	-		(BYE)			-	-	-	-
	-- xx-Chatham Street Elite - removed from schedule				Chatham - removed from schedule after forfeiting 3 matches without ever playing									
<b>"G" Division</b>	♣ Bulls Up!	9	2	152	Bulls Up!	11	1	4	4	2	-	13.0	-	-
	♣ Walking That Wire	8	3	148	Walking	13	5	2	2	4	-	10.5	-	-
	3 Irish Ton	7	4	118	Is It In?	14	3	5	4	2	-	6.0	-	mail
	4 Is It In?	5	6	121	Buddies	10	3	1	2	4	-	4.5	-	-
	5 Cold Blooded and Thin Skinned	4	8	112	Nightmare	9	2	3	2	2	-	6.0	-	-
	6 Chalker's Nightmare	3	8	121	Cold Blooded	15	4	3	4	4	-	6.5	-	-
	7 Dart Buddies	3	8	108	Irish Ton	-		(BYE)			-	-	-	-
	<b>"H" Division</b>	♣ Why So Serious? ♣	13	0	232	All About	4	3	1	0	0	-	5.5	-
2 Just A Bit Outside		9	4	182	Serious	20	3	5	6	6	-	8.5	-	-
3 Ballistic Behavior		9	4	166	Bombers	3	0	3	0	0	-	4.0	Yes	-
4 Brown's Bombers		8	6	139	Just A Bit	21	6	3	6	6	-	4.5	-	-
5 All About That Bull		5	8	126	Ballistic	19	3	6	4	6	-	14.5	-	-
6 Chalk It Up		4	9	131	Tips & Shafts	5	3	0	2	0	-	6.0	-	-
7 Tips & Shafts		4	9	126	Chalk It Up	16		(automatic					-	-
♣ xx-Dart Squad		0	14	-5	Dart Squad	0		forfeit)					suspended for the season	-

♣ = regular season division champion

♣ = clinched "top-two" finish in division

♣ = clinched "bottom-two" finish in division

**"HOT DARTS"**

Player Name	Team Name	Hot Darts
	<b>"A" Division</b>	
Parker, Charles	Dead Beats	<b>T80</b>
Persson, Kenny	Dead Beats	<b>T80</b>
Phillips, Robbie	The Cardiac Element	<b>T80</b>
Phillips, Robbie	The Cardiac Element	<b>T80 (#2)</b>
Massengill, Chad	The Cardiac Element	T77
Kramer, John	The Cardiac Element	11-dart 301
Phillips, Robbie	The Cardiac Element	11-dart 301
Jacobi, Paul & Phillips, Robbie	The Cardiac Element	21-dart 501
Phillips, Robbie	The Cardiac Element	11.5 ASPs
Kramer, John	The Cardiac Element	10.0 ASPs
Massengill, Chad	The Cardiac Element	9.5 ASPs
Foushee, Kevin	Alcohol Related	8.5 ASPs
Parker, Charles	Dead Beats	8.5 ASPs
Elder, Craig	Appetite for Destruction	8.0 ASPs
Brown, Tom	The Cardiac Element	7.5 ASPs
Mitchell, Sid	Appetite for Destruction	7.5 ASPs
Johnson, Michael	Appetite for Destruction	6.0 ASPs
Stankevich, Scott	Appetite for Destruction	6.0 ASPs
Peele, Jim	North Raleigh Allia	5.5 ASPs
Persson, Kenny	Dead Beats	5.0 ASPs
Work, Joe	North Raleigh Allia	5.0 ASPs
Bakowski, Adam	Lunatic Fringe	4.5 ASPs
Maccini, Billy	Alcohol Related	4.5 ASPs
Terry, Bob	Lunatic Fringe	4.5 ASPs

**"B" Division**

Whitehead, Lee	Kiss My Bulls	8m
Price, Brady	Menace 2 Sobriety	14-dart 301
Bradford, David	Rif Raf	8.5 ASPs
Beaudoin, Paul	Thursday's Suck	5.0 ASPs
Healy, Simon	Dartistic Expressio	5.0 ASPs
Martin, David	Rif Raf	5.0 ASPs
Polenz, Steve	Menace 2 Sobriety	5.0 ASPs
Romanchek, David	Nine Lives	5.0 ASPs
Bennett, Will	Dartistic Expressio	4.5 ASPs
Denton, Fon	Dartistic Expressio	4.5 ASPs
	<b>"C" Division</b>	
Madey, Ryan	Flightmare	<b>9m</b>
Robertson, Phil	Flightmare	6.0 ASPs
Madey, Ryan	Flightmare	5.0 ASPs
McCartney, Joe	Darty McDart Face	4.0 ASPs
Preciado, Amanda	Fire For Effect Aga	4.0 ASPs
Strickland, Cale	Long Shafts	4.0 ASPs
Snyder, Mike	Darty McDart Face	3.5 ASPs
Wilcox, Randy	Ghosts of Our Forni	3.5 ASPs
	<b>"D" Division</b>	
Adams, Brad	Pat's Blue Ribbon	5.5 ASPs
Jones, Grey	Red-eye Rangers	3.5 ASPs
Simpson, David	Armed and Hamme	3.5 ASPs
Tant, J.J.	Dysfunctional Outk	3.5 ASPs
	<b>"E" Division</b>	
Moore, Ken	Sofa Kings	13-dart 301
Stacy, Rod	Shark Shooters	14-dart 301
Mathews, Dave	Death Throw	3.5 ASPs
Woodard, Dave	Coaching Tom Sea	3.5 ASPs

**Can't remember what to record for the 'Hot Darts' list here? Check out page 4 - the list of minimums is there EVERY week.**

Gallagher, Jim	Coaching Tom Sea	3.0 ASPs
Mathews, Alex	Death Throw	3.0 ASPs
	<b>"F" Division</b>	
Bialaszewski, Rich	Show Me Your Tip	7.0 ASPs
Goodwin, Kody	Bull Hunters	5.0 ASPs
Chesson, LeRoy	Something Inappro	3.5 ASPs
Knight, Romuald	Don't Hit the Score	3.5 ASPs
Ridgway, Matt	Something Inappro	3.5 ASPs
Rigert, Joe, Sr.	Wayne Gretzky	3.5 ASPs
Patskoski, Jason	Coral Reefers	3.0 ASPs
Talbot, Chris	Bull Hunters	3.0 ASPs
	<b>"G" Division</b>	
Butterworth, Jim & Frederick, Karl	Bulls Up!	<b>21-dart DCkt</b>
Butterworth, Jim	Bulls Up!	4.5 ASPs
Dehnel, Sebastian	Cold Blooded and 1	3.5 ASPs
O'Toole, Mike	Bulls Up!	3.5 ASPs
White, John	Walking That Wire	3.5 ASPs
Musser, Dylan	Is It In?	3.0 ASPs
	<b>"H" Division</b>	
Hayward, Simon	Ballistic Behavior	4.0 ASPs
McEwen, William	Ballistic Behavior	4.0 ASPs
Fisher, Jessie	Ballistic Behavior	3.0 ASPs
Leonard, Bill	Why So Serious?	3.0 ASPs
Holmes, Joseph	All About That Bul	2.5 ASPs
Shirey, Anthony	Ballistic Behavior	2.5 ASPs

**DIVISIONAL TROPHY DART CATEGORIES**

	A division	B division	C division	D division	E division	F division	G division	H division
<b>High In (301 first turn only!)</b>	Ton-60 (10/18/17) <b>Robbie Phillips</b> The Cardiac Element	Ton-20 <b>Dennis Horger</b> Rif Raf (8/23) <b>Dallas Hudson</b> Methodical (10/25) <b>Pete Stewart</b> Methodical (10/25)	Ton-20 (8/9/17) <b>Matt Veith</b> McDart Face (8/9) <b>Phil Robertson</b> Flightmare (10/18) <b>Steve Witz</b> CheapShots(10/18)	Ton-52 (8/23/17) <b>Jim White</b> One Armed Bandits	Ton-28 (9/20/17) <b>Deborah Blackwelder</b> Inglorious Darters	Ton-20 <b>Vic White</b> Bull Hunters (9/20) <b>Joe Rigert, Sr.</b> ...Gretzky (9/27)	Ton-12 (10/4/17) <b>Brian Bowser</b> Irish Ton	Ton-15 (10/18/17) <b>Anth. Cannizzaro</b> Why So Serious?
<b>High Out (301/501/1001)</b>	Ton-05 (10/4/17) <b>Dean Cusher</b> Appetite for Dest.	Ton-03 (9/20/17) <b>Vince Martinez</b> The Bunkers	Ton-18 (8/23/17) <b>Marshal Frye</b> Flightmare	Ton-48 (10/4/17) <b>Brad Adams</b> Pat's Blue Ribbon	Ton-35 (8/23/17) <b>Nicole Kubel</b> WINNAU	Ton (8/16/17) <b>Sean Jarvah</b> Coral Reefers	Ton-07 (10/25/17) <b>Sebastian Dehnel</b> Cold Blooded...	Ton-10 (9/13/17) <b>Anth. Cannizzaro</b> Why So Serious?
<b>Fast Singles 301</b>	9 darts (10/18/17) <b>Chad Massengill</b> The Cardiac Element	9 darts (10/18/17) <b>Simon Healy</b> Dartistic Expression	10 darts (10/25/17) <b>Dawn Hamilton</b> Pop That Cork!	10 darts (9/6/17) <b>J.J. Tant</b> Dysfunctional Outlaws	12 darts <b>Nicole Kubel</b> WINNAU (8/23) <b>Sean Bosier</b> Death Throw(9/20)	9 darts (9/20/17) <b>Vic White</b> Bull Hunters	15 darts (10/18/17) <b>Chris Gagner</b> Cold Blooded and Thin Skinned	10 darts (8/9/17) <b>Anthony Shirey</b> Ballistic Behavior
<b>Fast Singles Cricket</b>	14 darts (8/9/17) <b>Michael Johnson</b> Appetite for Dest.	13 darts (10/18/17) <b>Simon Healy</b> Dartistic Expression	18 darts (9/20/17) <b>Gary Long</b> Long Shafts	18 darts (10/11/17) <b>Dan Clark</b> Dysfunctional...	20 darts (8/9/17) <b>Kris Kilsdonk</b> Inglorious Darters	19 darts (8/16/17) <b>Tim McNamara</b> ...Inappropriate	(none reported)	23 darts (10/11/17) <b>Anth. Cannizzaro</b> Why So Serious?
<b>Fast Doubles Cricket</b>	16 darts (9/13/17) <b>Paul Jacobi &amp; Chad Massengill</b> The Cardiac Element	21 darts (8/16/17) <b>John Mays &amp; David Romanchek</b> Nine Lives	16 darts (10/25/17) <b>Mike Litzsinger &amp; Joe McCartney</b> Darty McDart Face	23 darts <b>Frank Allison &amp; Darren Barrett</b> ...Machine (9/13) <b>Brian Smith &amp; J.J. Tant</b> Dysfunc. (10/4)	27 darts (10/11/17) <b>Kenn Gardner &amp; Jeremy Limerick</b> Inglorious Darters	25 darts (10/11/17) <b>Romuald Knight &amp; Chris Robertson</b> Don't Hit the Scorekeeper	21 darts (11/1/17) <b>Jim Butterworth &amp; Karl Frederick</b> Bulls Up!	26 darts (11/1/17) <b>Anth. Cannizzaro &amp; Matt Havens</b> Why So Serious?
<b>Fast Doubles 501</b>	15 darts (8/16/17) <b>John Kramer &amp; Robbie Phillips</b> The Cardiac Element	18 darts <b>John Mays &amp; David Romanchek</b> Nine Lives (8/16) <b>Jeff Watson, Jr. &amp; Lee Whitehead</b> Kiss My... (9/20)	21 darts (10/4/17) <b>Josh Hall &amp; Chris Hoyt</b> Cheap Shots	20 darts (9/13/17) <b>Frank Allison &amp; Geoff Fuller</b> Sharky's Machine	20 darts (8/30/17) <b>Merrill Bowman &amp; Drew Weimers</b> Shark Shooters	20 darts (9/6/17) <b>Lee Jefferys &amp; Vic White</b> Bull Hunters	21 darts (8/23/17) <b>Jeremy Cominole &amp; Chris Fox</b> Irish Ton	25 darts (9/20/17) <b>Bill Leonard &amp; Andrew Triggiano</b> Why So Serious?

**Perfect Throws**

<b>9-Marks</b>	Josh Hall (Cheap Shots, 9/6)	Keith Wall (Brass Monkeys, 9/27)	Josh Hall (Cheap Shots, 10/4)
Robbie Phillips (3) (The Cardiac Element, 8/23, 10/11, 10/18)	Simon Healy (Dartistic Expression, 10/18)	Randy Wilcox (Ghosts of Our..., 9/13)	Erin Hartmann (The Bunkers, 9/20)
Kyle Gauthier (2) (Dead Beats, 8/30, 9/27)	Mike Holly (The Bunkers, 8/23)	Jason Zelinack (Rif Raf, 9/6)	Simon Healy (Dartistic Express., 9/13)
Tony Keller (2) (Dead Beats, 8/23, 10/18)	Dave Johnson (Menace 2 Sobriety, 9/27)	<b>Ton-80s</b>	David Huffman (North Raleigh..., 9.6)
Ryan Madey (2) (Flightmare, 9/13, 11/1)	Michael Johnson (Appetite for Dest., 8/9)	Robbie Phillips (41) (The Cardiac Element, 10/11, 10/25, 11/1, 11/1)	Roger Keim (Sofa Kings, 10/18)
Chad Massengill (2) (Cardiac Element, 8/16, 10/11)	Kris Kilsdonk (Inglorious Darters, 8/9)	Michael Johnson (2) (Appetite for Destruction, 8/16, 9/27)	Billy Lloyd (Dead Beats, 9/13)
Scott Stankevich (2) (Appetite for Dest., 8/16, 9/27)	Jon Landrum (Pat's Blue Ribbon, 9/13)	Tim Mozzetti (2) (Appetite for Destruction, 8/30, 10/18)	Chad Massengill (...Element, 10/18)
Angelo Azevedo (WINNAU, 8/23)	Anthony Macias (Armed & Hammered, 9/20)	Scott Stankevich (2) (Appetite for Destruction, 8/23, 9/27)	Patrick Merkle (Flightmare, 10/25)
Adam Bakowski (Lunatic Fringe, 9/6)	Tim McNamara (Something Inappr., 8/23)	Randy Baldwin (Hump Day!, 8/9)	Greg Neill(Methodical Madness,10/18)
Will Bennett (Dartistic Expression, 8/23)	Joe Munroe (Shark Shooters, 10/18)	John Carroll (Alcohol Related, 8/9)	Charles Parker (Dead Beats, 11/1)
John Carroll (Alcohol Related, 9/6)	Pete Rutten (Hump Day!, 10/18)	Josh Carroll (Coral Reefers, 10/18)	Kenny Person (Dead Beats, 11/1)
Jason Crowe (Rif Raf, 9/6)	Darren Schmaus (...Inappropriate, 9/6)	Jason Coe (Brass Monkeys, 10/25)	Cale Strickland (Long Shafts, 8/9)
Joel Eason (Lunatic Fringe, 8/16)	Mike Seward (Appetite for Destruct., 10/18)		Andrew Triggiano (...Serious?, 9/13)
Craig Elder (Appetite for Destruction, 9/13)	Pat Smelik (Game of Throws, 9/20)		Jeff Watson, Jr. (Kiss My Bulls, 8/16)
Kenn Gardner (Inglorious Darters, 9/27)	Pete Stewart (Methodical Madness, 9/6)		<b>6-Bulls</b>
	Ken Trefzger (One Armed Bandits, 8/9)		(none reported)

## HOW TO REACH US

**Mail Scoresheets to:** Jason Kilts - RDL Statistician  
5005 Raintree Road, Durham, NC 27712

**Email scoresheets:** jdkilts@yahoo.com or jdkilts@gmail.com

**Or fax scoresheets:** 919-324-3545 - and we also always recommend emailing JK for confirmation of receipt!

### New Member Fees and Newsletter Fees:

(for now, these also go to the Membership Director)  
Heather Bohanan, 206 Shoals Lane, Garner, NC 27529

### Nomination and Election Ballots:

Heather Bohanan, 206 Shoals Lane, Garner, NC 27529

### Grievances/Complaints/Rules Suggestions:

Kevin Coyne, 204 Clifton Ridge Court, Louisburg, NC 27549

### All Other RDL Correspondence to:

(Just send whatever to Jason and he'll pass it along...)

**RDL VoiceMail** (no longer checked weekly) - 919-990-1218

### 2017 Board of Directors

<i>President</i>	Tim Mozzetti	919-649-1816
	email: tjmozz@gmail.com	
<i>Vice President</i>	Maridy Knight	919-417-7828
	email: maridy16@gmail.com	
<i>Treasurer</i>	Barron Hartley	919-749-2061
	email: bkh345@hotmail.com	
<i>Membership</i>	Heather Bohanan	919-326-1956
	email: membership@raleighdartleague.org	
<i>Rules/Grievances</i>	Kevin Coyne	919-961-8303
	email: krcoyne@gmail.com	

### 2018 Board of Directors

President - Tim Mozzetti; Vice President - Maridy Knight;  
Secretary - Andrew Borgna; Treasurer - (TBA);  
Memb. Dir. - Heather Bohanan; R&G Director - Britt Phillips

## "HOT DARTS" LISTING GUIDELINES

Here are the guidelines that will be used for the minimum number of all-star points each week for the "hot darts" page.

"A" Div. = 4.5 or more ASPs; "B" Div. = 4.0 or more ASPs

"C, D" Divisions = 3.5 or more ASPs

"E, F, G" Divs. = 3.0 or more ASPs; "H" = 2.5 or more ASPs

Also, we will list any fast games, high ins, high outs, or other amazing feats that you think warrant a little recognition (e.g., Ins & Outs higher than a Ton, 24-dart cricket games, 15-dart 301s, 24-dart 501s, Ton-70s and up, 5-Bulls+, etc.).

*Extra note: also report any new "fast games" leaders, even if they don't necessarily meet the maximum dart counts above.*

## SEASON-LONG TROPHY DART MINIMUM GAMES PLAYED REQUIREMENTS

To be eligible for all-star point ave. & singles win %-age awards, you must play at least 66% of this season's projected games:

*for Divisions "B" (except team B8) & "C" (except team C3), and team H8 (8 teams / division):*

**Singles win %-age: min. of 19 Singles Games Played**

**All-star pt. Average: min. of 37 Total Games Played**

*for Divs. "A", "D", "E" (except team E7), "F" & "G" (7 teams / div.), and for teams H2, H3 and H4 (due to 2 forfeits rcvd.):*

**min. of 16 Singles Games Played, 32 Total Games Played**

*for teams B8, C3, H1, H5, H6 and H7 (due to 1 ftt. received):*

**min. of 18 Singles Games Played, 35 Total Games Played**

*for team E7 (due to 1 forfeit received):*

**min. of 15 Singles Games Played, 30 Total Games Played**

**RDL WEBSITE - www.raleighdartleague.org**

[including a full RDL map, with a 15-mile radius function]

**New webmaster: Phil Robertson** (of Flightmare)

contact him, if needed, at: philmrob@gmail.com

## CALENDAR OF EVENTS

**Nov. 10-12 Greensboro Classic XXXI**, (ADO), \$5000+;  
American Legion Post 53, 729 Creek Ridge Rd,  
Greensboro; info: www.piedmontdarts.org

**Wed., Nov. 15 RDL Tournament Quarterfinals**

**Nov. 17-19 Choo Choo Classic**, (ADO) Chattanooga, TN  
VFW Post #1289, 6011 Lee Highway  
info at: www.gcda@gcda.org or 423-362-4267

**Wed., Nov. 22 NO MATCHES - Thanksgiving holiday break**

**Wed., Nov. 29 RDL Tournament Semifinals**

**Dec. 2&3 NCCDL/NCLC tournament weekend**  
Both NCCDL and NCLC @ Wilmington

**Wed., Dec. 6 RDL Tournament Finals**

**Sat., Dec. 9 Fall 2017 - Season Banquet**, The Upper Deck  
11:30 a.m. Lunch, awards, blind draw... and friends...

**Wed., Jan. 3 Spring 2018 - RDL registration**, Upper Deck  
(online registration should be available in  
the days immediately prior to the 3rd)

### Other Local Weekly Leagues

**Tuesdays Bull City Dart League**, Durham

**Thursdays Triangle Dart League**, Chapel Hill

**Weekly Blind Draws** - Over the years, many blind draws have come and gone. If any of these folds or if any others start up, please let me know and I'll update this list. Thanks.  
(these 2 are double elim., \$5 entry, bar matches the pot...)

& now they add an extra \$50 if there are 32+ players!)

**Fri., 8 pm Upper Deck**, 919-460-1786, 329 N.Harrison

**Sun., 8 pm Upper Deck**, 919-460-1786, 329 N.Harrison  
(these one is double elim., \$5 entry, bar matches the pot!)

**Mon., 8 pm Hot Shots**, 919-460-6307, 107 Edinburgh Dr S  
(these two are \$5 entry, bar matches 150% if 16+ players!)

**Sat., 8 pm Sharky's Place**, 919-783-5448, 5800 Duraleigh

**Mon., 8 pm Sharky's Place**, 919-783-5448, 5800 Duraleigh  
(this one is free, with the winners receiving gift certificates)

**Tue., 7 pm Jordan Lake Brewing**, 320 E. Durham St., Cary

## PENALTY LOG - All the penalties assessed this season.

**Preseason captains' meeting (5 pts.):** Show Me Your Tips (F),  
Dart Squad (H).

**Election ballot (5 pts.):** Lunatic Fringe (A), Brass Monkeys (A),  
Nine Lives (B), Fire For Effect Again (C), WINNAU (E),  
Coral Reefers (F), Don't Hit the Scorekeeper (F), Bull  
Hunters (F), Dart Buddies (G), Walking That Wire (G),  
Bulls Up! (G), Cold Blooded and Thin Skinned (G),  
Chalk It Up (H), Dart Squad (H).

**Mail (16 pts.):** Armed and Hammered (D,wk.10), Don't  
Hit the Scorekeeper (F,wk.3,wk.8), Is It In? (G,wk.13),  
Irish Ton (G,wk.7), Brown's Bombers (H,wk.8).

**Ineligible Player (any match win, all points, all statistics):**  
Brown's Bombers (H, wk.1, match win and 15 pts.),  
Dart Squad (H, wk.5, 2 pts.).

**Removed from season due to 3 forfeits:** Chatham Street  
Elite (F), Dart Squad (H).

## TEAM PLAQUE POSSIBILITIES IN WEEK 14

[Note: These possibilities are written on the assumption that an unfortunate set of penalties (read: ineligible players?) doesn't crop up and change things. And also on the assumption that we don't have any exotic match scores like 8-7 or something like that...]

**A Division:** The Cardiac Element is first. Appetite for Destruction is second. This race is over.

**B Division:** Dartistic Expression and Methodical Madness are the top two. They have the same match W/L record and they face each other tonight. Thus, the winner is first, and the loser is second.

**C Division:** Flightmare is first. Darty McDart Face is second if they win, unless Shooter McGavin gains 9 or more points on them. If McDart Face loses, McGavin is second with a win, or if they can simply gain 9 or more points on McDart Face.

**D Division:** One Armed Bandits are first. Pat's Blue Ribbon and Dysfunctional Outlaws face each other tonight, with the winner taking second place.

**E Division:** WINNAU and Inglourious Darters are the top two, and WINNAU has a bye tonight. If Inglourious loses tonight, then WINNAU takes first. If Inglourious wins tonight, then they take first (as long as they don't do something silly like take a late scoresheet penalty).

**F Division:** Bull Hunters are first. Don't Hit the Scorekeeper (who is on a bye tonight) finishes second if both Something Inappropriate and the Coral Reefers lose. If one of Inappropriate and the Reefers win, then the team that won will take second. If both Inappropriate and the Reefers win, then Inappropriate will finish second.

**G Division:** Bulls Up! and Walking That Wire are the top two. Bulls Up! will finish first if they win, or if Walking loses. Bulls Up! also finishes first despite a loss, so long as Walking does not gain 4 or more points on them. If Bulls Up! loses, Walking wins, and Walking gains 5 or more points, then Walking takes first; but if instead Walking gains *exactly* 4 points and the match win, the two teams will finish in a dead tie (right down through all head-to-head tiebreakers) and would need to play an extra tiebreaker match before next Wednesday's tournament start!! (I'm pulling for that, of course. Duh.)

**H Division:** Why So Serious? is first (and has been since... ever.) Just A Bit Outside and Ballistic Behavior face each other tonight, with the winner finishing second.

## THIS WEEK'S MATCHES (Week 14) - end of regular season

<b>"A" Div.</b>	Appetite for Destruction @ The Cardiac Element (Upper Deck 12&14)
	Lunatic Fringe @ Dead Beats (Sharky's Place 3&4)
	North Ral. Alliance @ Brass Monkeys (Brass Tap)
	BYE - Alcohol Related
<b>"B" Div.</b>	Nine Lives @ Thursday's Suck (Amer. Legion F-V 3&4)
	Kiss My Bulls @ Rif Raf (Rally Point)
	Methodical Madness @ Dartistic Expression (The Luxury Box)
	The Bunkers @ Menace 2 Sobriety (Locked & Loaded)
<b>"C" Div.</b>	Shooter McGavin @ Cheap Shots (Scooters)
	Fire For Effect Again @ Pop That Cork! (Upper Deck 16&17)
	Darty McDart Face @ Long Shafts (Cleveland - Garner 1&2)
	Flightmare @ G.O.O.F.S. (Upper Deck 1&2)
<b>"D" Div.</b>	Dysfunctional Outlaws @ Pat's Blue Ribbon (Pat Murnane's 1&2)
	Armed & Hammered @ One Armed Bandits (Proof Five Points)
	Hump Day! @ Sharky's Machine (Sharky's Place 5&6)
	BYE - Red-eye Rangers
<b>"E" Div.</b>	Coaching Tom Seaver @ Sofa Kings (Mac's Tavern 1&2)
	Shark Shooters @ Game of Throws (Upper Deck 5&6)
	Death Throw @ Inglourious Darters (Amer. Legion F-V 1&2)
	BYE - WINNAU
<b>"F" Div.</b>	Bull Hunters @ Something Inappropriate (Upper Deck 8&10)
	Wayne Gretzky @ Coral Reefers (High Park 1&2)
	Show Me Your Tips @ Plumber's Quacks (Snookers-RW)
	BYE - Don't Hit the Scorekeeper
<b>"G" Div.</b>	Dart Buddies @ Walking That Wire (Pantana's Pool Hall)
	Is It In? @ Bulls Up! (Hot Shots 3&4)
	Irish Ton @ Chalker's Nightmare (Pat Murnane's 3&4)
	BYE - Cold Blooded and Thin Skinned
<b>"H" Div.</b>	All About That Bull @ Tips & Shafts (Brown's Billiards 5&6)
	Chalk It Up @ Why So Serious? (Brown's Billiards 1&2)
	Just A Bit Outside @ Ballistic Behavior (Saints & Scholars)
	<i>Dart Squad @ Brown's Bombers - automatic forfeit</i>

couldn't take down WINNAU last week, but now they get a shot at the other E contender. Alas, Inglourious takes the E crown, 15-9.

**Match #7:** (A Div.) North Raleigh Alliance @ Brass Monkeys.

Let's be clear... this isn't a match to decide last place... it's a match to decide who stays in A. And that is a very big deal. Alliance, 13-11.

**Matches #8 & #9:** (F Div.) Bull Hunters @ Something Inapprop.; Wayne Gretzky @ Coral Reefers. Both Inappropriate and the Coral Reefers are hoping to win and jump up to second place. The catch for the Reefers is that they need Inappropriate to lose their match. Lucky for them they face the Hunters, eh?! The Hunters take care of their business, 16-8; and the Reefers jump on up to the #2, 15-9.

**Match #10:** (E Div.) Coaching Tom Seaver @ Sofa Kings. This is quite possibly a head-to-head battle to see who heads down to F in the spring. I guess I'll go with Coaching's better attendance, 13-11.

**Match #11:** (A Div.) Appetite for Destruction @ Cardiac Element. The race is over, and one of the teams is likely not at full strength. But it's still the league's top teams, right? I'll take my guys, 13-11.

**And the remaining 15 matches, sorted by division:**

A Division: Dead Beats 14, Lunatic Fringe 10.

B Division: Nine Lives 13, Thursday's Suck 11; Kiss My Bulls 15, Rif Raf 7; Menace 2 Sobriety 15, The Bunkers 9.

C Division: Shooter McGavin 14, Cheap Shots 10; Fire For Effect Again 14, Pop That Cork! 10; Darty McDart Face 14, Long Shafts 10; Flightmare 18, Ghosts of Our Former Selves 6.

D Division: Bandits 13, Armed 11; Hump Day! 14, Machine 10.

E Division: Game of Throws 14, Shark Shooters 10.

F Division: Show Me Your Tips 17, Plumber's Quacks 7.

G Division: Irish Ton 15, Chalker's Nightmare 9.

H Division: All About 12, Tips & Shafts 10; Serious 18, Chalk 6.

## PREDICTIONS FOR THE WEEK

Not so bad last week, with an 18-8 record. That takes me to 237-102 for the season, and has given me a very clear goal for the final week - I want to hit a 19-7 or better week. Why? Because that's what I need to be over 70% for the season. Not a superb rate, but also not too shabby when you consider that I have to pick matches involving the uber-inconsistent Thursday's Suck, Armed and Hammered, and Show Me Your Tips...

**Match of the week:** (B Div.) Methodical Madness @ Dartistic Expression. Methodical's 8-win run brought us this gem (with last week's loss being pretty immaterial). Our lone head-to-head division championship! This pair went to 1001 the first time... Dartistic wins in the last 501 this time.

**Match #2:** (D Div.) Dysfunctional Outlaws @ Pat's Blue Ribbon. It's not for first, but it's still a head-to-head to determine second, and that's still pretty great! I'm thinking Pat's Blue squeaks past them 13-11 again.

**Match #3:** (H Div.) Just A Bit Outside @ Ballistic Behavior. And, hey, another face-to-face for second! Sweet. Wait... how is Ballistic fighting for 2nd despite winning less than 51% of their games? JABO, 14-10.

**Matches #4 & #5:** (G Div.) Dart Buddies @ Walking That Wire; Is It In? @ Bulls Up! Could Walking That Wire really make up a 2-match (and points) deficit in just the last three weeks of the season? Maybe.

They take care of their part of the deal, 16-8; and then it will all come down to the last 501 in the other match, but Bulls Up! will win that, 13-11.

**Match #6:** (E Div.) Death Throw @ Inglourious Darters. Death Throw

Name the band/singer? the song? Last week's answers: Song 1 = "Inside Out" by Eve 6; Song 2 = "Upside Down" by Diana Ross; Song 3 = "Head Over Heels" by Tears for Fears. And the theme? Phrases for flipping things the opposite of how they normally are. (Personally I've always thought that 'heels over head' would make a LOT more sense, but it turns out that I don't get to pick and choose what the common language phrases are.) [Wow, this one was a harder set than I first imagined it would be. Paul Jacobi hitting 2 songs/bands was the best response we had, and nobody got the theme! Oh well, if they were all easy, this would get boring in a pretty big hurry, right? Good to challenge yourself. Like with a giant size set of lyrics to close out the season, don't ya think?! - JK]

*And as is now tradition, for this last week of the season, a super size set of lyrics!!!*

Week 14, song #1 lyric: "Looking at you, I can read your mind, I am the maker of rules, Dealing with fools, I can cheat you blind"

Week 14, song #2 lyric: "Well, I've got to run to keep from hiding, And I'm bound to keep on riding, And I've got one more silver dollar"

Week 14, song #3 lyric: "More sweet than bitter, Bitter than sweet"

Week 14, song #4 lyric: "These five words I swear to you, When you breathe, I want to be the air for you"

Week 14, song #5 lyric (this one is an oldie...): "You say that you love me, All of the time, You say that you need me, You'll always be mine"

Week 14, song #6 lyric: "You've got your ball, You've got your chain, Tied to me tight tie me up again, Who's got their claws in you my friend"

Week 14, song #7 lyric: "All your life you've never seen a woman taken by the wind, Would you stay if she promised you heaven?, Will you ever win?"

Week 14, song #8 lyric: "You love her, But she loves him, And he loves somebody else, You just can't win, And so it goes, Till the day you die"

Week 14, song #9 lyric: "With a boulder on my shoulder, Feeling kinda older, I tripped a merry-go-round, With this very unpleasing"

Week 14, song #10 lyric: "Say it loud, say it clear, You can listen as well as you hear, It's too late, when we die, To admit we don't see eye to eye"

Week 14, song #11 lyric: "Yes, don't turn your back on me baby, Stop messin' around with your tricks, Don't turn your back on me baby"

Week 14, song #12 lyric: "Where have you gone, Joe DiMaggio?, A nation turns its lonely eyes to you, wo wo wo"

Week 14, song #13 lyric: "Well my temperature's rising and my feet are on the floor, Twenty people knocking 'cos they're wanting some more"

Week 14, song #4 lyric: "Feed the babies, Who don't have enough to eat, Shoe the children, With no shoes on their feet, House the people"

Week 14, song #15 lyric: "I heard the news baby, all about your disease, Yeah you may have all you want, baby, but I got somethin' you need"

Week 14, song #16 lyric: "Yeah, you were here when I came, You'll be here when I'm gone, So don't be waiting on love, 'Cause I'll be waiting to ramble on"

### "BLOCKER" REMINDER TO ALL TEAMS

Please remember that if a team leaves a slot blank and then an unlisted player (or players) comes in before that game is called, an unlisted player MUST be picked for the open slot. If more than one unlisted player has come in before the open slot is up, then the opposing team will select which of those unlisted players will play, but it MUST be one of the unlisted players. AND... (and this is important) players listed in this fashion are NOT blockers and DO register points for their teams.

### THE END OF A GAME

A quick reminder as we head into the divisional tournaments where the atmosphere is ratcheted up a bit: (as per ADO rules) the game ends when the dart that sufficiently scores to end the game is thrown; subsequent darts thrown are ignored. This means that if your second dart leaves 0 by hitting a double and you continue and throw your third dart anyway, the game was over before you threw the third dart and you have not busted by continuing.

### TOURNAMENT RESULTS / UPDATES

We don't really employ the VoiceMail as a weekly use item presently, so I won't be putting the tournament pairings on there each week. I will still, however, be emailing out the updated tournament brackets each week. So all the league members (and associated others) on the email list will have weekly updates, and I also suspect league webmaster Phil Robertson will probably post the updated brackets on the RDL website as well.

### PERPETUAL PLAQUES

Don't forget: RDL offers 'perpetual plaques' for all fast games, ins/outs, & perfect throws (as well team regular season wins, if you want). They're large boards that hold multiple plates. If you would like more details, or to include your name on the list for this style of award, contact VP Maridy Knight (contact info. on page 4). [If you have already started a perpetual plaque, you don't have to 'sign up' again this season - you'll receive plates for your large plaque until it's full, whether you like it or not.]

### WHERE WE PLAY

<b>American Legion Fuquay-Varina</b> 6400 Johnson Pond Road -about 0.2 miles from Fuquay Elementary School	<b>919-557-5990</b> Fuquay-Varina	<b>High Park Bar &amp; Grille</b> 625 E. Whitaker Mill Road -near inter. of Whitaker Mill & Wake Forest Rd.	<b>919-833-4527</b> Raleigh	<b>Proof Five Points</b> 1620 Glenwood Ave -next to the Rialto Theater at 'five points' intersection	<b>919-717-3948</b> Raleigh
<b>The Big Easy</b> 231 Grande Heights Drive -in Harrison Pointe Shpg. Ctr., acr. from Papa John's	<b>919-468-6007</b> Cary	<b>Hot Shots Billiards &amp; Pub</b> 107 Edinburgh South Drive -in MacGregor Village	<b>919-460-6307</b> Cary	<b>Rally Point Sport Grill</b> 1837 N. Harrison Ave. -in the Sam's Club plaza near I-40, behind Wendy's	<b>919-678-1088</b> Cary
<b>Brass Tap &amp; Billiards</b> 3316 Capital Boulevard -in the Starmount Shopping Center	<b>919-876-2382</b> NE Raleigh	<b>Locked &amp; Loaded Bar &amp; Grill</b> 305 McCormick Street -behind the International House of Pancakes (IHOP)	<b>919-661-6688</b> Garner	<b>Saints &amp; Scholars Irish Pub</b> 909 Spring Forest Road -right next to Jason's Deli	<b>919-878-8828</b> N. Raleigh
<b>Break Time Billiards</b> 6442 Tryon Road -left of Lowe's Foods, at inter. w/ Cary Parkway	<b>919-615-0107</b> Cary	<b>The Luxury Box</b> 8511 Cantilever Way -just off County Trail, one street south of CarMax	<b>919-900-7955</b> N. Raleigh	<b>Scooters</b> 1911 Sego Court -near Atlantic/Millbrook inter., behind Batteries Plus	<b>919-954-2171</b> N. Raleigh
<b>Brewster's Pub</b> 1885 Lake Pine Drive -next to La Cocina Mexican restaurant	<b>919-650-1270</b> Cary	<b>Mac's Tavern</b> 1014 Ryan Road -behind Burger King in Village Market Spg. Ctr.	<b>919-467-4114</b> Cary	<b>Sharky's Place</b> 5800 Duraleigh Road -in the Yuppie Center near US 70 intersection	<b>919-783-5448</b> NW Raleigh
<b>Brown's Billiards</b> 5500 Atlantic Springs Road -off Spring Forest Rd., near Wake Forest Rd.	<b>919-878-9092</b> NE Raleigh	<b>Oak &amp; Dagger Public House</b> 18 Seaboard Avenue, #150 -in the Seaboard Station Shopping Center	<b>919-945-9382</b> Raleigh	<b>Snooker's-RW</b> 3520 Wade Avenue -in Ridgewood Shopping Center	<b>919-828-7665</b> NW Raleigh
<b>Cleveland Draft House - Clayton</b> 461 Shotwell Road -right behind CVS off route 70	<b>919-550-3723</b> Clayton	<b>Overtime Sports Pub</b> 1030-149 N. Rogers Lane -corner of Rogers Ln/US-64, in Food Lion strip mall	<b>919-255-9556</b> Raleigh	<b>Triple Barrel Tavern</b> 2221 North Grassland Road -across from Bagels Plus, right off of NC-55	<b>919-762-0940</b> Fuquay-Varina
<b>Cleveland Draft House - Garner</b> 6101 NC Highway 42 West -0.7 mile west of I-40 on NC Highway 42	<b>919-771-2337</b> Garner	<b>Pantana's Pool Hall</b> 3112 Hillsborough Road -between Daisy and Shepherd streets	<b>919-833-2990</b> near NCSU	<b>The Upper Deck</b> 329 N. Harrison Avenue -near intersection. of N. Harrison & Highway 54	<b>919-460-1786</b> Cary
<b>Compass Rose Brewery</b> 3201 Northside Drive #101 -take Gresham Lake fr. Capital Blvd, cross tracks, left	<b>919-875-5683</b> N. Raleigh	<b>Pat Murnane's Irish Pub</b> (formerly Oh'Mulligan's) 2101 South Main Street -right next to Euro Café	<b>919-562-5570</b> Wake Forest		

Printed below are the tournament brackets (with match locations) which we will be using this season. Teams that are already locked into a finishing position have already been placed in the bracket. Others will be filled in during the final week. Please notify your team of possible match locations for your team's matches in the tournament. Host establishment phone numbers and addresses are on page 6. **REMEMBER: Tournament matches start at 7:00 p.m.**

I will send out a full bracket page before the first round matches, and I will also record the pairings onto the VoiceMail message.

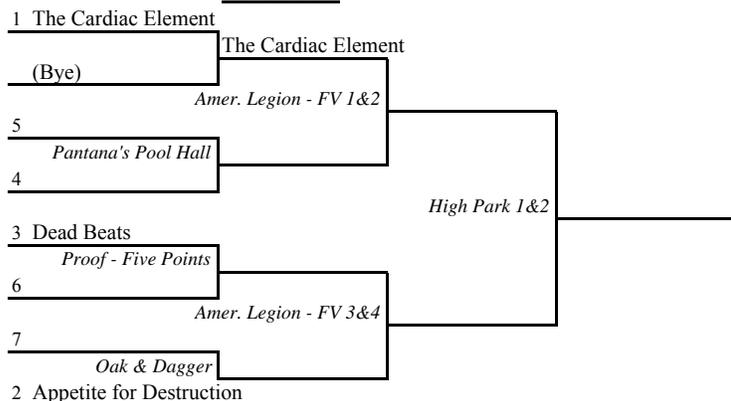
[Note: Whenever an asterisk is included, that means a third board may be available and the captains may agree to use it in order to shorten the match time.]

## FALL 2017 RDL DIVISIONAL TOURNAMENT SCHEDULE

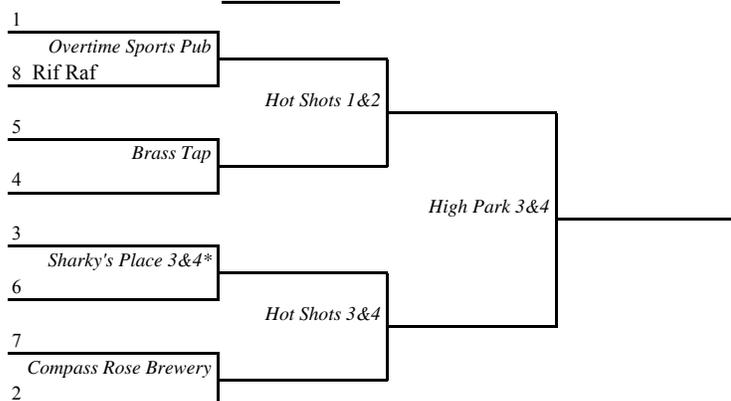
Quarterfinals (11/15)	Semifinals (11/29)	Finals (12/6)	WINNER
-----------------------	--------------------	---------------	--------

Quarterfinals (11/15)	Semifinals (11/29)	Finals (12/6)	WINNER
-----------------------	--------------------	---------------	--------

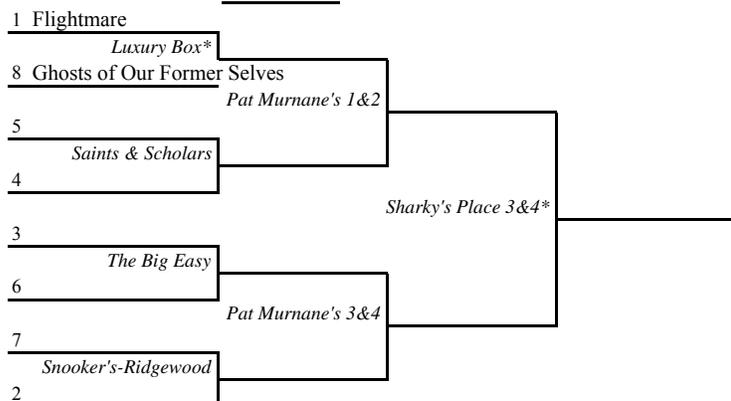
### "A" Division



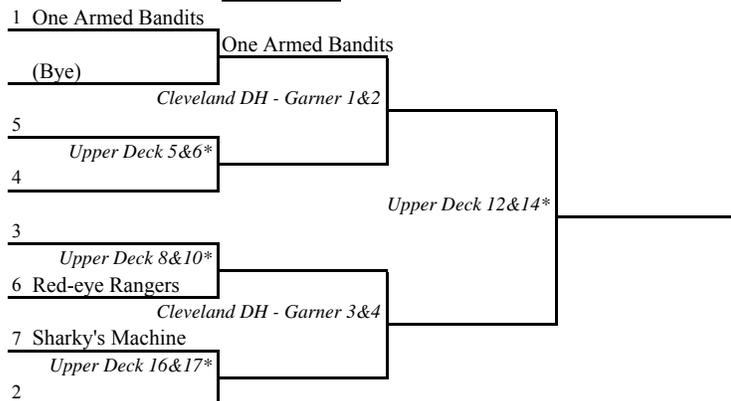
### "B" Division



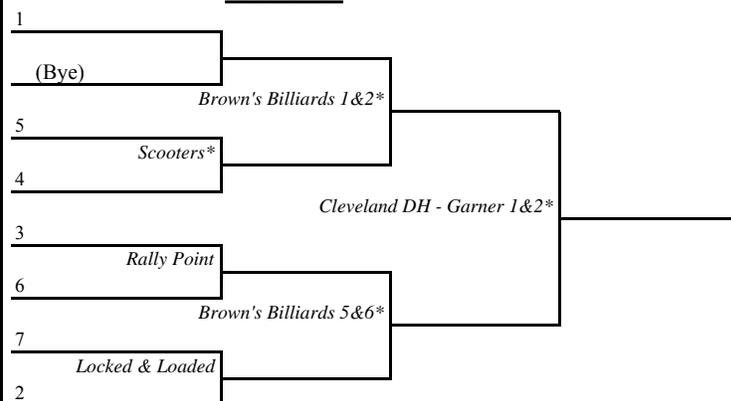
### "C" Division



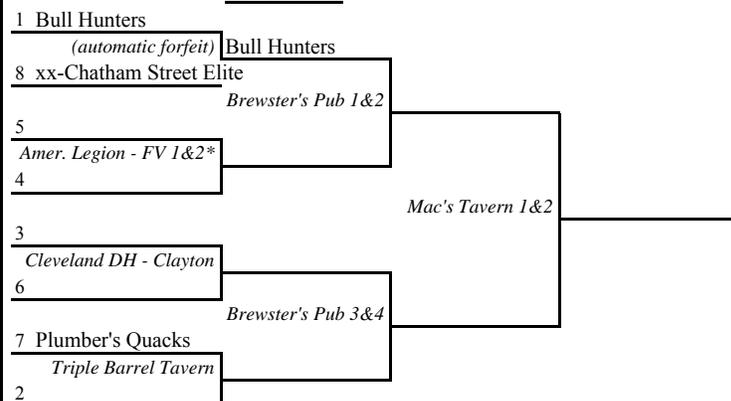
### "D" Division



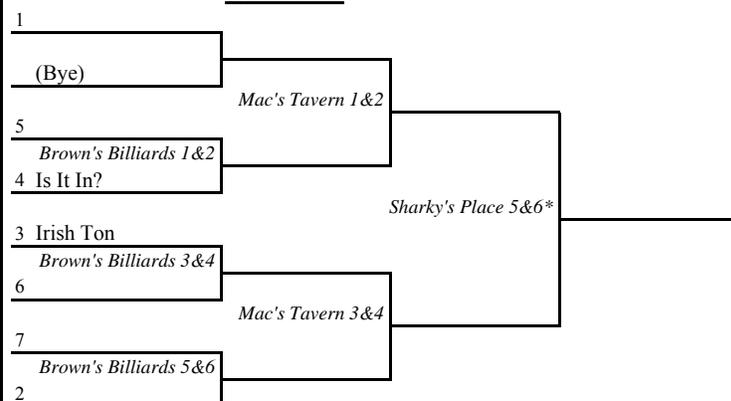
### "E" Division



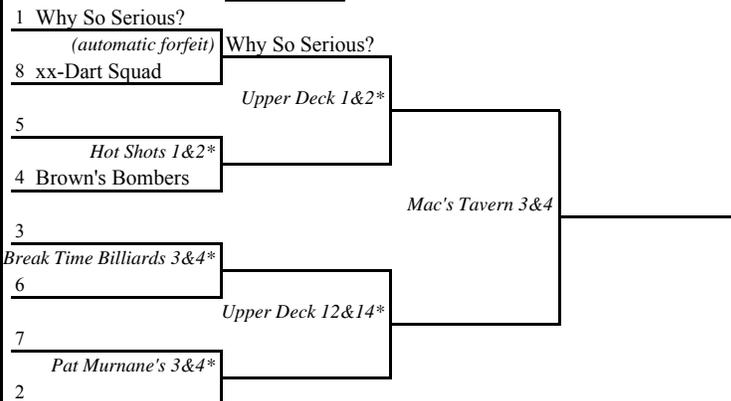
### "F" Division



### "G" Division



### "H" Division



## Fall 2017 RDL Top Singles Records (by division) (through week 13)

[Only players still mathematically eligible for singles win %-age awards are listed (even if it's the absolutely slimmest of chances).]

(There are no missing statistics, as all scoresheets have been received so far.) (Game minimums required for these listings: 4 fewer than the season-long minimums listed for this award on page 4 for teams playing this week; and exactly the page 4 minimums for teams with a bye this week)

<b>"A" Division</b>		W	L	%-age	
1	Massengill, Chad	A1/ The Cardiac Element	21	1	0.955
2	Kramer, John	A1/ The Cardiac Element	18	2	0.900
	Phillips, Robbie	A1/ The Cardiac Element	18	2	0.900
4	Johnson, Michael	A2/ Appetite for Destruction	16	2	0.889
5	Tan, Wil	A1/ The Cardiac Element	16	4	0.800

<b>"B" Division</b>		W	L	%-age	
1	Polenz, Steve	B6/ Menace 2 Sobriety	21	5	0.808
2	Hudson, Dallas	B5/ Methodical Madness	16	4	0.800
3	Healy, Simon	B7/ Dartistic Expression	20	6	0.769
4	Murdaugh, John	B1/ Thursday's Suck	19	7	0.731
	Stewart, Pete	B5/ Methodical Madness	19	7	0.731
6	Porcelli, Robb	B2/ Nine Lives	18	7	0.720
7	Copple, Matthew	B2/ Nine Lives	17	7	0.708
8	Holly, Mike	B8/ The Bunkers	16	7	0.696
	Mays, John	B2/ Nine Lives	16	7	0.696
10	Watson, Jeff, Jr.	B4/ Kiss My Bulls	11	5	0.688
11	Bathurst, Ryan	B4/ Kiss My Bulls	16	8	0.667
	Bennett, Will	B7/ Dartistic Expression	16	8	0.667
13	Denton, Fon	B7/ Dartistic Expression	17	9	0.654

<b>"C" Division</b>		W	L	%-age	
1	Wilcox, Randy	C8/ Ghosts of Our Former Se	20	3	0.870
2	Bither, Dana	C6/ Flightmare	16	4	0.800
3	McCartney, Joe	C7/ Darty McDart Face	19	5	0.792
4	Buckman, Dave	C3/ Cheap Shots	18	5	0.783
5	Hall, Josh	C3/ Cheap Shots	19	8	0.704
6	Guenther, George	C4/ Fire For Effect Again	14	6	0.700

<b>"D" Division</b>		W	L	%-age	
1	Trefzger, Ken	D4/ One Armed Bandits	16	3	0.842
2	Simpson, Aden	D3/ Armed and Hammered	18	4	0.818
3	Clark, Dan	D1/ Dysfunctional Outlaws	17	5	0.773
4	Jones, Grey	D7/ Red-eye Rangers	18	6	0.750
	Richardson, Shane	D4/ One Armed Bandits	15	5	0.750
6	Cashin, Jeff	D2/ Pat's Blue Ribbon	16	6	0.727
	Tant, J.J.	D1/ Dysfunctional Outlaws	16	6	0.727
8	Adams, Brad	D2/ Pat's Blue Ribbon	13	5	0.722

<b>"E" Division</b>		W	L	%-age	
1	Limerick, Jeremy	E5/ Inglorious Darters	20	2	0.909
2	Rudy, Jeff	E3/ Game of Throws	19	4	0.826
3	Gallagher, Jim	E2/ Coaching Tom Seaver	15	4	0.789
4	Bosier, Sean	E6/ Death Throw	17	5	0.773
	Tufillaro, Lou	E7/ WINNAU	17	5	0.773
6	Smelik, Pat	E3/ Game of Throws	15	5	0.750

<b>"F" Division</b>		W	L	%-age	
1	Jefferys, Lee	F8/ Bull Hunters	21	1	0.955
2	Rigert, Joe, Sr.	F7/ Wayne Gretzky	20	2	0.909
3	White, Vic	F8/ Bull Hunters	17	3	0.850
4	Rigert, Joe, Jr.	F7/ Wayne Gretzky	11	3	0.786
5	Fournier, Chris	F6/ Show Me Your Tips	10	3	0.769
6	Schoch, Adam	F4/ Plumber's Quacks	9	3	0.750

<b>"G" Division</b>		W	L	%-age	
1	Musser, Dylan	G3/ Is It In?	17	3	0.850
2	Butterworth, Jim	G4/ Bulls Up!	18	4	0.818
3	Rossbach, Mark	G6/ Irish Ton	16	4	0.800
4	Bowen, Andy	G2/ Walking That Wire	14	4	0.778
5	Stark, Parker	G2/ Walking That Wire	13	4	0.765
6	Brownd, Anthony	G5/ Chalker's Nightmare	16	6	0.727
	Dehnel, Sebastian	G7/ Cold Blooded and Thin S	16	6	0.727
8	Barlow, Brian	G3/ Is It In?	13	5	0.722
	Wissinger, Wes	G2/ Walking That Wire	13	5	0.722
10	Ball, Pat	G5/ Chalker's Nightmare	15	6	0.714
11	Butterworth, Dan	G4/ Bulls Up!	15	7	0.682

<b>"H" Division</b>		W	L	%-age	
1	Collins, Richard	H7/ Just A Bit Outside	12	1	0.923
2	Heath, John	H7/ Just A Bit Outside	20	4	0.833
3	Cannizzaro, Anthony	H6/ Why So Serious?	16	4	0.800
4	Cook, Dan	H7/ Just A Bit Outside	15	4	0.789
	Davis, Luke	H4/ Brown's Bombers	15	4	0.789
	Shirey, Anthony	H3/ Ballistic Behavior	15	4	0.789
7	Havens, Matt	H6/ Why So Serious?	18	5	0.783
8	Owen, Hal	H2/ Chalk It Up	17	5	0.773
9	Holmes, Joseph	H1/ All About That Bull	13	4	0.765

<b>Women's Records</b>		W	L	%-age	
(# of women by division: A-0, B-5, C-6, D-1, E-7, F-4, G-12, H-21)					
C	Hamilton, Dawn	C2/ Pop That Cork!	13	13	0.500
	Jeffcoat, Angela	C2/ Pop That Cork!	11	11	0.500
E	Kilsdonk, Kris	E5/ Inglorious Darters	14	8	0.636
	Blackwelder, Deborah	E5/ Inglorious Darters	10	7	0.588
	Mitchell, Liz	E4/ Shark Shooters	8	8	0.500
G	Massengill, Devin	G1/ Dart Buddies	10	13	0.435
	Boutieller, Tina	G5/ Chalker's Nightmare	9	12	0.429
	Hiltbrunner, Sherry	G6/ Irish Ton	6	9	0.400
	Massey, Amy	G4/ Bulls Up!	7	11	0.389
H	Hayward, Georgia	H3/ Ballistic Behavior	12	7	0.632
	Prater, Brittani	H2/ Chalk It Up	13	10	0.565
	Furdon, Jenny	H7/ Just A Bit Outside	7	10	0.412

## Fall 2017 RDL Top Singles+Doubles Records (by division) (through week 13)

[This category is not one for which RDL gives awards, but it's still one that people are happy to lead. So, I've used this space for an update.]

(There are no missing statistics, as all scoresheets have been received so far.) (Game minimums required for these listings: 8 fewer than the season-long minimums listed for this award on page 4 for teams playing this week; and exactly the page 4 minimums for teams with a bye this week)

		W	L	%-age	
A	Massengill, Chad	A1/ The Cardiac Element	38	6	0.864
	Phillips, Robbie	A1/ The Cardiac Element	33	6	0.846
	Tan, Wil	A1/ The Cardiac Element	33	6	0.846
B	Bennett, Will	B7/ Dartistic Expression	35	13	0.729
	Stewart, Pete	B5/ Methodical Madness	36	15	0.706
	Watson, Jeff, Jr.	B4/ Kiss My Bulls	24	10	0.706
C	Merkle, Patrick	C6/ Flightmare	39	10	0.796
	Madey, Ryan	C6/ Flightmare	41	11	0.788
	Robertson, Phil	C6/ Flightmare	35	12	0.745
	Trefzger, Ken	D4/ One Armed Bandits	32	7	0.821
D	Cashin, Jeff	D2/ Pat's Blue Ribbon	33	10	0.767
	Jones, Grey	D7/ Red-eye Rangers	35	13	0.729

		W	L	%-age	
E	Tufillaro, Lou	E7/ WINNAU	36	8	0.818
	Limerick, Jeremy	E5/ Inglorious Darters	32	8	0.800
	Bosier, Sean	E6/ Death Throw	32	12	0.727
F	Jefferys, Lee	F8/ Bull Hunters	41	2	0.953
	White, Vic	F8/ Bull Hunters	32	7	0.821
	Rigert, Joe, Sr.	F7/ Wayne Gretzky	32	11	0.744
G	Butterworth, Jim	G4/ Bulls Up!	37	7	0.841
	Bowen, Andy	G2/ Walking That Wire	27	8	0.771
	Wissinger, Wes	G2/ Walking That Wire	28	9	0.757
	Cannizzaro, Anthony	H6/ Why So Serious?	30	6	0.833
H	Havens, Matt	H6/ Why So Serious?	36	8	0.818
	Collins, Richard	H7/ Just A Bit Outside	22	6	0.786



	Singles 501		Singles Cricket		Singles Record		Singles Win %-age		Doubles Cricket		Doubles 501		Doubles Record		Doubles Win %-age		Sngls + Dbls Record		Sngls + Dbls Win %-age		Tiebreaker Ws		Tiebreaker Ls		All-Star Points		Games Played		All-Star Point Average		Matches Played	
<b>A1/ The Cardiac Element</b>	47	19	55	11	102	30	0.773	29	4	22	11	51	15	0.773	204	60	0.773	0	0	395.0	264	1.496										
A 10 Kilts, Jason	1	3	1	2	2	5	0.286	4	2	2	2	6	4	0.600	8	9	0.471	0	0	10.0	17	0.588	7									
A 11 Brown, Tom	6	5	9	2	15	7	0.682	8	2	7	4	15	6	0.714	30	13	0.698	0	0	53.5	43	1.244	11									
A 12 Jacobi, Paul	4	3	3	5	7	8	0.467	5	1	7	1	12	2	0.857	19	10	0.655	0	0	12.5	29	0.431	9									
A 13 Knight, Mark	0	0	0	0	0	0	---	0	0	1	0	1	0	1.000	1	0	1.000	0	0	0.0	1	0.000	1									
A 14 Kramer, John	9	1	9	1	18	2	0.900	9	1	6	4	15	5	0.750	33	7	0.825	0	0	72.0	40	1.800	10									
A 15 Massengill, Chad	10	1	11	0	21	1	0.955	10	1	7	4	17	5	0.773	38	6	0.864	0	0	81.0	44	1.841	11									
A 16 Phillips, Robbie	8	2	10	0	18	2	0.900	9	1	6	3	15	4	0.789	33	6	0.846	0	0	102.5	39	2.628	10									
A 17 Smith, Allen	3	0	2	1	5	1	0.833	3	0	1	2	4	2	0.667	9	3	0.750	0	0	12.0	12	1.000	3									
A 18 Tan, Wil	6	4	10	0	16	4	0.800	10	0	7	2	17	2	0.895	33	6	0.846	0	0	51.5	39	1.321	10									
A 19 Hylar, Dale	0	0	0	0	0	0	---	0	0	0	0	0	0	---	0	0	---	0	0	0.0	0	---	0									
<b>A2/ Appetite for Destruction</b>	44	22	44	22	88	44	0.667	21	12	19	14	40	26	0.606	168	96	0.636	7	0	324.0	264	1.227										
A 20 Johnson, Michael	8	0	8	2	16	2	0.889	7	3	6	4	13	7	0.650	29	9	0.763	1	0	53.5	38	1.408	10									
A 21 Mitchell, Sid	7	4	8	2	15	6	0.714	5	5	4	3	9	8	0.529	24	14	0.632	0	0	49.5	38	1.303	11									
A 22 Mozzetti, Tim "Tex"	4	3	6	5	10	8	0.556	7	2	5	5	12	7	0.632	22	15	0.595	1	0	42.5	37	1.149	11									
A 23 Cusher, Dean	6	3	4	3	10	6	0.625	5	2	4	4	9	6	0.600	19	12	0.613	1	0	33.5	31	1.081	10									
A 24 Stankevich, Scott	5	5	8	3	13	8	0.619	4	5	7	3	11	8	0.579	24	16	0.600	1	0	53.5	40	1.338	11									
A 25 Gaglione, Joey	7	3	1	3	8	6	0.571	3	4	1	6	4	10	0.286	12	16	0.429	1	0	17.0	28	0.607	11									
A 26 Seward, Mike	4	3	6	3	10	6	0.625	8	2	7	3	15	5	0.750	25	11	0.694	1	0	41.5	36	1.153	10									
A 27 Elder, Craig	3	1	3	1	6	2	0.750	3	1	4	0	7	1	0.875	13	3	0.813	1	0	33.0	16	2.063	4									
<b>A3/ Dead Beats</b>	33	33	30	36	63	69	0.477	17	16	18	15	35	31	0.530	133	131	0.504	6	0	284.5	264	1.078										
A 30 Parker, Charles	2	4	0	7	2	11	0.154	6	2	6	4	12	6	0.667	14	17	0.452	1	0	33.0	31	1.065	11									
A 31 Lloyd, Billy	5	4	5	6	10	10	0.500	5	6	6	4	11	10	0.524	21	20	0.512	1	0	46.0	41	1.122	11									
A 32 Reygers, Jeff	5	6	6	4	11	10	0.524	4	7	2	8	6	15	0.286	17	25	0.405	1	0	39.0	42	0.929	11									
A 33 Gauthier, Kyle	7	1	5	3	12	4	0.750	4	4	8	0	12	4	0.750	24	8	0.750	1	0	64.0	32	2.000	8									
A 34 Anderson, Ryan	5	3	5	4	10	7	0.588	2	4	2	5	4	9	0.308	14	16	0.467	0	0	25.5	30	0.850	9									
A 35 Fischlein, Kris	3	7	2	3	5	10	0.333	4	1	5	2	9	3	0.750	14	13	0.519	1	0	8.5	27	0.315	10									
A 36 Groce, Nate	0	0	0	0	0	0	---	0	0	0	0	0	0	---	0	0	---	0	0	0.0	0	---	0									
A 37 Varnadoe, Matt	2	0	0	0	2	0	1.000	0	1	0	1	0	2	0.000	2	2	0.500	0	0	1.0	4	0.250	2									
A 38 Keller, Tony	4	5	6	3	10	8	0.556	4	5	4	4	8	9	0.471	18	17	0.514	1	0	40.5	35	1.157	9									
A 39 Persson, Kenny	0	3	1	6	1	9	0.100	5	2	3	2	8	4	0.667	9	13	0.409	0	0	27.0	22	1.227	7									
<b>A4/ Lunatic Fringe</b>	30	36	31	35	61	71	0.462	13	20	18	15	31	35	0.470	123	141	0.466	0	12	242.0	264	0.917										
A 40 Eason, Joel	3	4	6	4	9	8	0.529	3	7	2	7	5	14	0.263	14	22	0.389	0	2	46.5	36	1.292	10									
A 41 Bakowski, Adam	2	1	6	4	8	5	0.615	4	6	5	5	9	11	0.450	17	16	0.515	0	1	26.0	33	0.788	10									
A 42 Hall, Mike	3	3	2	3	5	6	0.455	3	2	2	2	5	4	0.556	10	10	0.500	0	1	15.0	20	0.750	6									
A 43 Hamilton, Billy	1	2	1	0	2	2	0.500	0	1	1	3	1	4	0.200	3	6	0.333	0	1	2.0	9	0.222	5									
A 44 Gelberg, Dave	7	4	6	5	13	9	0.591	4	5	6	4	10	9	0.526	23	18	0.561	0	2	51.0	41	1.244	11									
A 45 Jeffcoat, Doug	0	0	0	0	0	0	---	0	0	0	0	0	0	---	0	0	---	0	0	0.0	0	---	0									
A 46 Lane, Tim	2	6	2	5	4	11	0.267	2	4	2	2	4	6	0.400	8	17	0.320	0	0	12.0	25	0.480	8									
A 47 Moody, Chris	1	7	0	5	1	12	0.077	1	5	3	4	4	9	0.308	5	21	0.192	0	2	17.0	26	0.654	8									
A 48 Terry, Bob	5	4	5	4	10	8	0.556	5	4	6	2	11	6	0.647	21	14	0.600	0	1	53.0	35	1.514	9									
A 49 Zawrotniak, Joe	6	5	3	5	9	10	0.474	4	6	9	1	13	7	0.650	22	17	0.564	0	2	19.5	39	0.500	11									
<b>A5/ North Raleigh Alliance</b>	25	41	27	39	52	80	0.394	11	22	12	21	23	43	0.348	98	166	0.371	0	7	215.0	264	0.814										
A 50 Huffman, David	2	8	2	8	4	16	0.200	2	8	4	6	6	14	0.300	10	30	0.250	0	1	33.0	40	0.825	10									
A 51 Spaulding, Paul	2	8	1	5	3	13	0.188	2	5	5	6	7	11	0.389	10	24	0.294	0	1	11.5	34	0.338	11									
A 52 Work, Joe	7	4	4	7	11	11	0.500	6	5	5	6	11	11	0.500	22	22	0.500	0	1	55.0	44	1.250	11									
A 53 Tanner, Dave	3	6	5	4	8	10	0.444	2	7	2	7	4	14	0.222	12	24	0.333	0	1	29.0	36	0.806	9									
A 54 Kerr, Jim	2	5	1	10	3	15	0.167	4	6	1	6	5	12	0.294	8	27	0.229	0	1	14.5	35	0.414	11									
A 55 Bir, Tom	0	0	0	0	0	0	---	0	0	0	0	0	0	---	0	0	---	0	0	0.0	0	---	0									
A 56 Peele, Jim	6	2	6	2	12	4	0.750	3	5	4	4	7	9	0.438	19	13	0.594	0	1	35.5	32	1.109	8									
A 57 Wilcenski, Steve	3	6	8	1	11	7	0.611	2	7	3	5	5	12	0.294	16	19	0.457	0	1	35.5	35	1.014	9									
A 58 Wilkins, William "Brick"	0	2	0	2	0	4	0.000	1	1	0	2	1	3	0.250	1	7	0.125	0	0	1.0	8	0.125	2									
<b>A6/ Brass Monkeys</b>	28	38	21	45	49	83	0.371	12	21	9	24	21	45	0.318	91	173	0.345	6	6	192.0	264	0.727										
A 60 Bunn, Tim	6	3	5	6	11	9	0.550	4	7	4	6	8	13	0.381	19	22	0.463	1	1	38.0	41	0.927	11									
A 61 Oakley, Jerry	5	6	2	9	7	15	0.318	3	8	3	7	6	15	0.286	13	30	0.302	1	1	31.0	43	0.721	11									
A 62 Wall, Keith	3	8	3	8	6	16	0.273	5	5	2	7	7	12	0.368	13																	

		Singles		Singles		Singles		Singles Win		Doubles		Doubles		Doubles Win		Sngls + Dbls		Sngls + Dbls		Tiebreaker Ws		Tiebreaker Ls		All-Star		Games Played		All-Star Point		Matches	
		301	301	Cricket	Cricket	Record	Record	%-age	%-age	Cricket	Cricket	501	501	Record	Record	%-age	%-age	Win	Win	%-age	%-age	Points	Points	Points	Points	Average	Average	Played	Played		
B1/ Thursday's Suck		41	36	36	41	77	77	0.500	0.500	19	20	18	21	37	41	0.474	0.474	151	159	0.487	0.487	0	0	188.5	188.5	310	310	0.608	0.608		
B 10	Jones, Jeff	4	9	2	9	6	18	0.250	0.250	2	9	5	7	7	16	0.304	0.304	13	34	0.277	0.277	0	0	20.0	20.0	47	47	0.426	0.426	11	11
B 11	Holland, Steve	0	0	0	0	0	0	---	---	0	0	0	0	0	0	---	---	0	0	---	---	0	0	0.0	0.0	0	0	---	---	0	0
B 12	Rodgers, Trey	1	2	3	0	4	2	0.667	0.667	2	1	3	1	5	2	0.714	0.714	9	4	0.692	0.692	0	0	7.0	7.0	13	13	0.538	0.538	3	3
B 13	Murdaugh, John	9	4	10	3	19	7	0.731	0.731	7	5	6	7	13	12	0.520	0.520	32	19	0.627	0.627	0	0	37.5	37.5	51	51	0.735	0.735	12	12
B 14	Wells, John "Boy"	8	7	5	9	13	16	0.448	0.448	9	5	8	7	17	12	0.586	0.586	30	28	0.517	0.517	0	0	29.5	29.5	58	58	0.509	0.509	13	13
B 15	Sellers, Mark	7	5	2	10	9	15	0.375	0.375	3	10	4	5	7	15	0.318	0.318	16	30	0.348	0.348	0	0	25.5	25.5	46	46	0.554	0.554	11	11
B 16	Beaudoin, Paul	7	5	9	4	16	9	0.640	0.640	7	6	5	8	12	14	0.462	0.462	28	23	0.549	0.549	0	0	50.5	50.5	51	51	0.990	0.990	12	12
B 17	Ridenour, Ron	5	4	5	6	10	10	0.500	0.500	8	4	5	7	13	11	0.542	0.542	23	21	0.523	0.523	0	0	18.5	18.5	44	44	0.420	0.420	10	10
B2/ Nine Lives		43	35	43	35	86	70	0.551	0.551	23	16	22	17	45	33	0.577	0.577	176	136	0.564	0.564	0	12	160.5	160.5	312	312	0.514	0.514		
B 20	Romanchek, David	8	3	3	7	11	10	0.524	0.524	5	3	8	4	13	7	0.650	0.650	24	17	0.585	0.585	0	1	26.5	26.5	41	41	0.646	0.646	12	12
B 21	Smith, Butch	7	5	5	7	12	12	0.500	0.500	7	4	6	2	13	6	0.684	0.684	25	18	0.581	0.581	0	2	15.0	15.0	43	43	0.349	0.349	12	12
B 22	Copple, Matthew	8	5	9	2	17	7	0.708	0.708	8	3	8	5	16	8	0.667	0.667	33	15	0.688	0.688	0	2	33.5	33.5	48	48	0.698	0.698	13	13
B 23	Mays, John	8	5	8	2	16	7	0.696	0.696	6	6	6	6	12	12	0.500	0.500	28	19	0.596	0.596	0	2	27.0	27.0	47	47	0.574	0.574	13	13
B 24	Marsden, James	0	0	0	3	0	3	0.000	0.000	0	0	0	0	0	0	---	---	0	3	0.000	0.000	0	0	0.0	0.0	3	3	0.000	0.000	3	3
B 25	Gibson, Jack	3	4	3	2	6	6	0.500	0.500	4	2	5	3	9	5	0.643	0.643	15	11	0.577	0.577	0	1	10.5	10.5	26	26	0.404	0.404	8	8
B 26	Keever, David	1	3	2	6	3	9	0.250	0.250	4	6	1	3	5	9	0.357	0.357	8	18	0.308	0.308	0	0	10.0	10.0	26	26	0.385	0.385	10	10
B 27	Porcelli, Robb	8	5	10	2	18	7	0.720	0.720	8	3	7	6	15	9	0.625	0.625	33	16	0.673	0.673	0	2	33.5	33.5	49	49	0.684	0.684	13	13
B 28	Piquet, David	0	5	3	4	3	9	0.250	0.250	4	5	3	5	7	10	0.412	0.412	10	19	0.345	0.345	0	2	4.5	4.5	29	29	0.155	0.155	10	10
B3/ Rif Raf		33	39	26	46	59	85	0.410	0.410	12	24	18	18	30	42	0.417	0.417	119	169	0.413	0.413	0	8	155.0	155.0	288	288	0.538	0.538		
B 30	Gaertner, Brian	1	10	1	7	2	17	0.105	0.105	3	6	8	6	11	12	0.478	0.478	13	29	0.310	0.310	0	1	2.0	2.0	42	42	0.048	0.048	11	11
B 31	St. Clair, Matt	4	10	1	9	5	19	0.208	0.208	5	9	5	8	10	17	0.370	0.370	15	36	0.294	0.294	0	1	14.5	14.5	51	51	0.284	0.284	12	12
B 32	Jur, Jess	5	0	2	3	7	3	0.700	0.700	2	3	1	3	3	6	0.333	0.333	10	9	0.526	0.526	0	0	14.5	14.5	19	19	0.763	0.763	5	5
B 33	Horger, Dennis	5	2	4	3	9	5	0.643	0.643	2	3	4	3	6	6	0.500	0.500	15	11	0.577	0.577	0	1	25.0	25.0	26	26	0.962	0.962	7	7
B 34	Martin, David	5	5	7	5	12	10	0.545	0.545	3	8	5	4	8	12	0.400	0.400	20	22	0.476	0.476	0	1	31.5	31.5	42	42	0.750	0.750	11	11
B 35	Zelinack, Jason	3	2	6	2	9	4	0.692	0.692	3	5	5	3	8	8	0.500	0.500	17	12	0.586	0.586	0	1	29.5	29.5	29	29	1.017	1.017	8	8
B 36	Bradford, David	6	2	3	7	9	9	0.500	0.500	2	6	4	4	6	10	0.375	0.375	15	19	0.441	0.441	0	1	19.0	19.0	34	34	0.559	0.559	9	9
B 37	Chase, Jim	2	3	2	4	4	7	0.364	0.364	2	2	0	3	2	5	0.286	0.286	6	12	0.333	0.333	0	1	4.0	4.0	18	18	0.222	0.222	5	5
B 38	Crowe, Jason	2	5	0	6	2	11	0.154	0.154	2	6	4	2	6	8	0.429	0.429	8	19	0.296	0.296	0	1	15.0	15.0	27	27	0.556	0.556	8	8
B4/ Kiss My Bulls		38	40	38	40	76	80	0.487	0.487	18	21	21	18	39	39	0.500	0.500	154	158	0.494	0.494	20	8	172.0	172.0	312	312	0.551	0.551		
B 40	Scheppele, Julie	4	6	1	7	5	13	0.278	0.278	1	6	4	2	5	8	0.385	0.385	10	21	0.323	0.323	3	1	6.0	6.0	31	31	0.194	0.194	10	10
B 41	Watson, Jeff, Jr.	6	2	5	3	11	5	0.688	0.688	7	1	6	4	13	5	0.722	0.722	24	10	0.706	0.706	3	1	37.5	37.5	34	34	1.103	1.103	10	10
B 42	Bathurst, Ryan	9	3	7	5	16	8	0.667	0.667	2	6	3	5	5	11	0.313	0.313	21	19	0.525	0.525	3	0	19.0	19.0	40	40	0.475	0.475	12	12
B 43	Bathurst, Alyssa	1	6	4	5	5	11	0.313	0.313	8	3	6	2	14	5	0.737	0.737	19	16	0.543	0.543	3	0	26.0	26.0	35	35	0.743	0.743	12	12
B 44	Whitehead, Lee	4	7	9	3	13	10	0.565	0.565	6	5	6	3	12	8	0.600	0.600	25	18	0.581	0.581	1	1	19.5	19.5	43	43	0.453	0.453	13	13
B 45	Tuck, Mike	3	1	7	1	10	2	0.833	0.833	3	5	3	5	6	10	0.375	0.375	16	12	0.571	0.571	1	1	20.5	20.5	28	28	0.732	0.732	8	8
B 46	Ellis, E.J.	2	2	3	8	5	10	0.333	0.333	6	4	4	2	10	6	0.625	0.625	15	16	0.484	0.484	2	1	18.5	18.5	31	31	0.597	0.597	12	12
B 47	Cotton, Barbara	5	5	0	1	5	6	0.455	0.455	1	0	6	3	7	3	0.700	0.700	12	9	0.571	0.571	2	1	1.0	1.0	21	21	0.048	0.048	11	11
B 48	Taylor, Tisha	3	5	1	3	4	8	0.333	0.333	1	6	2	6	3	12	0.200	0.200	7	20	0.259	0.259	2	1	12.0	12.0	27	27	0.444	0.444	10	10
B 49	Klann, Eric	1	3	1	4	2	7	0.222	0.222	1	6	2	4	3	10	0.231	0.231	5	17	0.227	0.227	0	1	12.0	12.0	22	22	0.545	0.545	9	9
B5/ Methodical Madness		39	39	40	38	79	77	0.506	0.506	23	16	22	17	45	33	0.577	0.577	169	143	0.542	0.542	14	14	151.5	151.5	312	312	0.486	0.486		
B 50	Venable, Mike	7	4	1	0	8	4	0.667	0.667	4	4	9	3	13	7	0.650	0.650	21	11	0.656	0.656	2	1	11.0	11.0	32	32	0.344	0.344	12	12
B 51	Neill, Greg	2	4	0	1	2	5	0.286	0.286	0	0	3	2	3	2	0.600	0.600	5	7	0.417	0.417	1	1	4.0	4.0	12	12	0.333	0.333	8	8
B 52	Collins, Craig	1	3	3	8	4	11	0.267	0.267	1	5	5	2	6	7	0.462	0.462	10	18	0.357	0.357	2	1	8.0	8.0	28	28	0.286	0.286	12	12
B 53	O'Neal, Chris	3	5	3	6	6	11	0.353	0.353	6	5	4	3	10	8	0.556	0.556	16	19	0.457	0.457	0	1	11.5	11.5	35	35	0.329	0.329	13	13
B 54	Stewart, Pete	9	4	10	3	19	7	0.731	0.731	10	3	7	5	17	8	0.680	0.680	36	15	0.706	0.706	2	2	32.5	32.5	51	51	0.637	0.637	13	13
B 55	Wilson, Chris	9	4	5	8	14	12	0.538	0.538	7	5	4	5	11	10	0.524	0.524	25	22	0.532	0.532	2	2	14.5	14.5	47	47	0.309	0.309	13	13
B 56	Stallings, Joe	1	4	1	5	2	9	0.182	0.182	2	1	2	3	4	4	0.500	0.500	6	13	0.316	0.316	0	1	8.5	8.5	19	19	0.447	0.447	11	11
B 57	Hudson, Dallas	5	4	11	0																										

	Singles 301	Singles Cricket	Singles Record	Singles Win %-age	Doubles Cricket	Doubles 501	Doubles Record	Doubles Win %-age	Sngls + Dbls Record	Sngls + Dbls Win %-age	Tiebreaker Ws	Tiebreaker Ls	All-Star Points	Games Played	All-Star Point Average	Matches Played
<b>C1/ Shooter McGavin</b>	39 39	38 40	77 79	0.494	24 15	20 19	44 34	0.564	165 147	0.529	7 7	140.0	312	0.449		
C 10 Knott, Ronnie	6 7	10 3	16 10	0.615	9 4	9 4	18 8	0.692	34 18	0.654	1 1	23.0	52	0.442	13	
C 11 Knott, Ryan	0 3	7 6	7 9	0.438	3 6	5 7	8 13	0.381	15 22	0.405	1 1	16.0	37	0.432	13	
C 12 Sautter, Don	7 4	4 6	11 10	0.524	9 4	5 7	14 11	0.560	25 21	0.543	1 1	19.0	46	0.413	13	
C 13 Sautter, Scott	8 4	2 4	10 8	0.556	7 4	5 5	12 9	0.571	22 17	0.564	1 1	19.0	39	0.487	12	
C 14 Howard, Brian	5 6	6 5	11 11	0.500	8 3	9 2	17 5	0.773	28 16	0.636	1 1	20.0	44	0.455	11	
C 15 Schon, Chris	5 6	3 5	8 11	0.421	5 6	5 8	10 14	0.417	18 25	0.419	1 1	12.0	43	0.279	13	
C 16 Demler, John	2 4	0 7	2 11	0.154	0 0	1 1	1 1	0.500	3 12	0.200	0 0	8.5	15	0.567	7	
C 17 Cusman, Ryan	6 5	6 4	12 9	0.571	7 3	1 4	8 7	0.533	20 16	0.556	1 1	22.5	36	0.625	11	
<b>C2/ Pop That Cork!</b>	34 44	39 39	73 83	0.468	16 23	17 22	33 45	0.423	139 173	0.446	13 0	113.5	312	0.364		
C 20 Jeffcoat, Angela	5 6	6 5	11 11	0.500	3 8	3 7	6 15	0.286	17 26	0.395	2 0	11.0	43	0.256	11	
C 21 Grubb, Ed	7 5	6 6	13 11	0.542	5 7	7 5	12 12	0.500	25 23	0.521	2 0	30.0	48	0.625	12	
C 22 Yang, Rob	7 2	6 6	13 8	0.619	4 8	5 7	9 15	0.375	22 23	0.489	2 0	19.0	45	0.422	12	
C 23 Ackerman, Travis	4 6	5 5	9 11	0.450	3 5	4 6	7 11	0.389	16 22	0.421	2 0	13.0	38	0.342	10	
C 24 Hamilton, Dawn	5 8	8 5	13 13	0.500	5 8	7 5	12 13	0.480	25 26	0.490	2 0	20.0	51	0.392	13	
C 25 Fleener, Michael	2 9	1 7	3 16	0.158	7 4	4 7	11 11	0.500	14 27	0.341	1 0	6.5	41	0.159	11	
C 26 Bass, Joe	4 8	7 5	11 13	0.458	5 6	4 7	9 13	0.409	20 26	0.435	2 0	14.0	46	0.304	12	
<b>C3/ Cheap Shots</b>	45 26	31 40	76 66	0.535	14 22	16 19	30 41	0.423	136 148	0.479	0 5	112.0	284	0.394		
C 30 Buckman, Dave	10 1	8 4	18 5	0.783	5 7	7 5	12 12	0.500	30 17	0.638	0 1	16.0	47	0.340	11	
C 31 Burney, Gary	6 7	1 10	7 17	0.292	4 7	3 8	7 15	0.318	14 32	0.304	0 1	7.0	46	0.152	11	
C 32 Hindle, Mikey	9 3	7 5	16 8	0.667	4 8	4 10	8 18	0.308	24 26	0.480	0 1	29.5	50	0.590	12	
C 33 Hall, Josh	9 3	10 5	19 8	0.704	4 8	9 4	13 12	0.520	32 20	0.615	0 1	26.0	52	0.500	12	
C 34 James, Bob	7 9	2 11	9 20	0.310	7 9	5 8	12 17	0.414	21 37	0.362	0 1	25.0	58	0.431	12	
C 35 Witz, Steve	1 1	2 1	3 2	0.600	2 2	1 1	3 3	0.500	6 5	0.545	0 0	4.5	11	0.409	4	
C 36 Hoyt, Chris	3 2	1 4	4 6	0.400	2 3	3 2	5 5	0.500	9 11	0.450	0 0	4.0	20	0.200	5	
<b>C4/ Fire For Effect Again</b>	38 40	41 37	79 77	0.506	20 19	12 27	32 46	0.410	143 169	0.458	6 4	146.0	312	0.468		
C 40 Guenther, George	6 5	8 1	14 6	0.700	6 4	5 7	11 11	0.500	25 17	0.595	1 1	20.5	42	0.488	10	
C 41 Gabry, Greg	3 4	1 4	4 8	0.333	2 4	3 4	5 8	0.385	9 16	0.360	0 0	6.5	25	0.260	7	
C 42 Preciado, Amanda	5 7	4 7	9 14	0.391	8 5	4 7	12 12	0.500	21 26	0.447	1 1	18.5	47	0.394	12	
C 43 Goss, Matt	3 3	5 1	8 4	0.667	4 2	0 7	4 9	0.308	12 13	0.480	0 0	21.5	25	0.860	6	
C 44 Blackwelder, Allyson	1 1	0 2	1 3	0.250	0 2	0 2	0 4	0.000	1 7	0.125	0 0	2.5	8	0.313	2	
C 45 Brody, Kevin	0 2	0 1	0 3	0.000	0 2	0 2	0 4	0.000	0 7	0.000	0 0	0.0	7	0.000	2	
C 46 Hunsberger, Jim	2 3	9 3	11 6	0.647	5 5	4 4	9 9	0.500	20 15	0.571	1 1	20.5	35	0.586	9	
C 47 Fournier, Jeff	7 3	7 4	14 7	0.667	5 5	1 8	6 13	0.316	20 20	0.500	1 0	16.5	40	0.413	10	
C 48 Long, Stephen	8 6	7 5	15 11	0.577	8 4	5 6	13 10	0.565	28 21	0.571	1 1	36.0	49	0.735	12	
C 49 Klein, Norm	3 6	0 9	3 15	0.167	2 5	2 7	4 12	0.250	7 27	0.206	1 0	3.5	34	0.103	9	
<b>C5/ Long Shafts</b>	45 33	39 39	84 72	0.538	17 22	17 22	34 44	0.436	152 160	0.487	0 8	160.0	312	0.513		
C 50 Reece, Robert	3 9	1 1	4 10	0.286	0 3	5 4	5 7	0.417	9 17	0.346	0 1	8.0	26	0.308	13	
C 51 Gardner, Mike	6 5	5 5	11 10	0.524	6 5	3 7	9 12	0.429	20 22	0.476	0 1	17.5	42	0.417	12	
C 52 Gilyardi, Ernie	5 1	5 1	10 2	0.833	4 2	2 4	6 6	0.500	16 8	0.667	0 0	21.5	24	0.896	6	
C 53 Ellington, Dave	3 0	5 7	8 7	0.533	6 4	4 5	10 9	0.526	18 16	0.529	0 1	24.0	34	0.706	13	
C 54 Long, Gary	7 5	3 4	10 9	0.526	4 5	4 6	8 11	0.421	18 20	0.474	0 1	18.5	38	0.487	12	
C 55 Knight, Tim	6 5	5 3	11 8	0.579	2 9	2 5	4 14	0.222	15 22	0.405	0 1	11.5	37	0.311	11	
C 56 Morin, Deane "Dino"	0 0	3 5	3 5	0.375	1 2	2 2	3 4	0.429	6 9	0.400	0 1	10.0	15	0.667	9	
C 57 Williams, Denny	6 1	3 6	9 7	0.563	2 6	3 3	5 9	0.357	14 16	0.467	0 1	16.5	30	0.550	11	
C 58 Strickland, Cale	8 4	8 4	16 8	0.667	6 5	5 6	11 11	0.500	27 19	0.587	0 1	25.5	46	0.554	12	
C 59 Stephenson, Scott	1 3	1 3	2 6	0.250	3 3	4 2	7 5	0.583	9 11	0.450	0 0	7.0	20	0.350	8	
<b>C6/ Flightmare</b>	35 43	53 25	88 68	0.564	32 7	33 6	65 13	0.833	218 94	0.699	0 0	217.0	312	0.696		
C 60 Robertson, Phil	5 6	9 3	14 9	0.609	11 1	10 2	21 3	0.875	35 12	0.745	0 0	45.0	47	0.957	12	
C 61 Blake, Terry	3 11	10 3	13 14	0.481	13 1	12 2	25 3	0.893	38 17	0.691	0 0	36.5	55	0.664	13	
C 62 Larson, Ray	5 10	3 11	8 21	0.276	9 6	9 3	18 9	0.667	26 30	0.464	0 0	31.0	56	0.554	13	
C 63 Bither, Dana	7 3	9 1	16 4	0.800	6 4	8 3	14 7	0.667	30 11	0.732	0 0	27.0	41	0.659	10	
C 64 Merkle, Patrick	6 6	10 2	16 8	0.667	11 1	12 1	23 2	0.920	39 10	0.796	0 0	21.0	49	0.429	12	
C 65 Madey, Ryan	7 6	10 3	17 9	0.654	12 1	12 1	24 2	0.923	41 11	0.788	0 0	44.0	52	0.846	13	
C 66 Frye, Marshal	2 1	2 2	4 3	0.571	2 0	3 0	5 0	1.000	9 3	0.750	0 0	12.5	12	1.042	3	
<b>C7/ Darty McDart Face</b>	44 33	43 34	87 67	0.565	21 18	23 15	44 33	0.571	175 133	0.568	0 7	141.0	308	0.458		
C 70 McCartney, Joe	9 3	10 2	19 5	0.792	9 4	7 4	16 8	0.667	35 13	0.729	0 1	30.5	48	0.635	12	
C 71 Litzsinger, Mike	10 3	7 6	17 9	0.654	8 4	8 3	16 7	0.696	33 16	0.673	0 1	29.0	49	0.592	13	
C 72 Snyder, Mike	7 7	7 6	14 13	0.519	6 7	9 2	15 9	0.625	29 22	0.569	0 1	31.0	51	0.608	13	
C 73 Snyder, Gary	2 6	1 6	3 12	0.200	3 5	4 4	7 9	0.438	10 21	0.323	0 0	5.5	31	0.177	10	
C 74 Iager, John	5 4	8 2	13 6	0.684	6 4	6 4	12 8	0.600	25 14	0.641	0 1	15.0	39	0.385	10	
C 75 Shear, Andy	3 3	4 5	7 8	0.467	4 5	3 5	7 10	0.412	14 18	0.438	0 1	13.0	32	0.406	10	
C 76 Veith, Matt	7 4	6 4	13 8	0.619	6 6	7 5	13 11	0.542	26 19	0.578	0 1	14.0	45	0.311	11	
C 77 Kemp, Louis	1 3	0 3	1 6	0.143	0 1	2 3	2 4	0.333	3 10	0.231	0 1	3.0	13	0.231	7	
<b>C8/ Ghosts of Our Former Selves</b>	25 47	21 51	46 98	0.319	9 27	14 22	23 49	0.319	92 196	0.319	6 0	96.5	288	0.335		
C 80 Franklin, Samantha	3 9	3 6	6 15	0.286	1 7	5 9	6 16	0.273	12 31	0.279	1 0	16.0	43	0.372	12	
C 81 Wilcox, Julie	0 1	1 2	1 3	0.250	2 2	0 2	2 4	0.333	3 7	0.300	0 0	3.0	10	0.300	5	
C 82 Wilcox, Randy	10 1	10 2	20 3	0.870	5 6	5 4	10 10	0.500	30 13	0.698	1 0	37.0	43	0.860	11	
C 83 Hall, Pete	0 4	1 4	1 8	0.111	0 6	1 3	1 9	0.100	2 17	0.105	0 0	6.5	19	0.342	5	
C 84 Scott, Kevin	4 4	2 6	6 10	0.375	2 7	6 3	8 10	0.444	14 20	0.412	0 0	10.0	34	0.294	9	
C 85 Watson, Michael	3 4	1 6	4 10	0.286	3 3	3 5	6 8	0.429	10 18	0.357	1 0	6.0	28	0.214	8	
C 86 Johnson, Galen	1 9	2 5	3 14	0.176	2 6	2 6	4 12	0.250	7 26	0.212	1 0	7.5	33	0.227	10	
C 87 Young, Mike	4 8	1 10	5 18	0.217	2 10	3 8	5 18	0.217	10 36	0.217	1 0	9.0	46			

	Singles 301	Singles Cricket	Singles Record	Singles Win %-age	Doubles Cricket	Doubles 501	Doubles Record	Doubles Win %-age	Sngls + Dbls Record	Sngls + Dbls Win %-age	Tiebreaker Ws	Tiebreaker Ls	All-Star Points	Games Played	All-Star Point Average	Matches Played
<b>D1/ Dysfunctional Outlaws</b>	40 26	35 31	75 57	0.568	18 15	17 16	35 31	0.530	145 119	0.549	0 0	116.0	264	0.439		
D 10 Smith, Brian	7 4	7 4	14 8	0.636	8 3	5 6	13 9	0.591	27 17	0.614	0 0	19.0	44	0.432	11	
D 11 Tant, J.J.	9 2	7 4	16 6	0.727	8 3	6 5	14 8	0.636	30 14	0.682	0 0	28.0	44	0.636	11	
D 12 Steppe, Mike	6 5	4 7	10 12	0.455	5 7	5 7	10 14	0.417	20 26	0.435	0 0	13.5	46	0.293	11	
D 13 Talley, Gray	2 2	0 4	2 6	0.250	1 0	2 2	3 2	0.600	5 8	0.385	0 0	2.0	13	0.154	8	
D 14 Raymond, Ryan	3 4	2 7	5 11	0.313	2 6	3 2	5 8	0.385	10 19	0.345	0 0	5.0	29	0.172	9	
D 15 Clark, Dan	8 3	9 2	17 5	0.773	7 4	7 4	14 8	0.636	31 13	0.705	0 0	32.5	44	0.739	11	
D 16 Peterson, Chris	5 6	6 3	11 9	0.550	5 7	6 6	11 13	0.458	22 22	0.500	0 0	16.0	44	0.364	11	
<b>D2/ Pat's Blue Ribbon</b>	32 34	35 31	67 65	0.508	21 12	17 16	38 28	0.576	143 121	0.542	0 16	120.0	264	0.455		
D 20 Cashin, Jeff	8 3	8 3	16 6	0.727	10 1	7 3	17 4	0.810	33 10	0.767	0 2	22.0	43	0.512	11	
D 21 Adams, Brad	5 4	8 1	13 5	0.722	7 2	4 4	11 6	0.647	24 11	0.686	0 1	31.5	35	0.900	9	
D 22 Stoakes, Eric	3 1	3 1	6 2	0.750	1 3	1 2	2 5	0.286	8 7	0.533	0 2	4.0	15	0.267	6	
D 23 Stuckey, Rob	1 4	0 8	1 12	0.077	7 1	3 4	10 5	0.667	11 17	0.393	0 1	10.5	28	0.375	9	
D 24 Palmisano, Andrew	0 3	4 2	4 5	0.444	4 2	5 1	9 3	0.750	13 8	0.619	0 1	13.5	21	0.643	6	
D 25 Champion, Steve	0 2	2 5	2 7	0.222	3 6	3 5	6 11	0.353	8 18	0.308	0 1	10.0	26	0.385	10	
D 26 Nourse, Andy	2 4	1 2	3 6	0.333	0 2	2 1	2 3	0.400	5 9	0.357	0 2	2.0	14	0.143	6	
D 27 Bartell, B.J.	4 4	5 1	9 5	0.643	3 3	3 2	6 5	0.545	15 10	0.600	0 2	11.5	25	0.460	8	
D 28 Landrum, Jon	6 4	4 4	10 8	0.556	6 2	4 5	10 7	0.588	20 15	0.571	0 2	10.5	35	0.300	10	
D 29 Theleman, Dave	3 5	0 4	3 9	0.250	1 2	2 5	3 7	0.300	6 16	0.273	0 2	4.5	22	0.205	10	
<b>D3/ Armed and Hammered</b>	30 35	41 25	71 60	0.542	18 15	16 17	34 32	0.515	139 124	0.529	0 6	124.5	263	0.473		
D 30 Simpson, Aden	9 2	9 2	18 4	0.818	6 5	6 5	12 10	0.545	30 14	0.682	0 1	21.0	44	0.477	11	
D 31 Simpson, David	3 9	6 6	9 15	0.375	6 5	7 6	13 11	0.542	22 26	0.458	0 1	24.0	48	0.500	11	
D 32 Simpson, Tyler	6 5	10 2	16 7	0.696	6 7	6 6	12 13	0.480	28 20	0.583	0 1	23.0	48	0.479	11	
D 33 Thompson, Barry	4 7	3 8	7 15	0.318	6 4	4 6	10 10	0.500	17 25	0.405	0 1	13.0	42	0.310	10	
D 34 Hulse, Lura	2 2	2 2	4 4	0.500	1 3	2 2	3 5	0.375	7 9	0.438	0 0	2.0	16	0.125	4	
D 35 diLorenzo, Ethan	0 0	0 0	0 0	---	0 0	0 0	0 0	---	0 0	---	0 0	0.0	0	---	0	
D 36 Macias, Anthony	5 6	9 1	14 7	0.667	6 5	3 7	9 12	0.429	23 19	0.548	0 1	30.5	42	0.726	10	
D 37 Jenkins, John	1 4	2 4	3 8	0.273	5 1	4 2	9 3	0.750	12 11	0.522	0 1	11.0	23	0.478	5	
<b>D4/ One Armed Bandits</b>	42 24	34 32	76 56	0.576	19 14	20 13	39 27	0.591	154 110	0.583	0 0	124.0	264	0.470		
D 40 Kiser, Lyman	2 3	2 0	4 3	0.571	4 7	5 6	9 13	0.409	13 16	0.448	0 0	4.5	29	0.155	11	
D 41 Richardson, Shane	8 2	7 3	15 5	0.750	7 3	7 3	14 6	0.700	29 11	0.725	0 0	21.5	40	0.538	10	
D 42 White, Jim	5 4	3 5	8 9	0.471	2 6	3 5	5 11	0.313	13 20	0.394	0 0	14.0	33	0.424	9	
D 43 Caldwell, Greg	8 3	3 5	11 8	0.579	6 3	7 3	13 6	0.684	24 14	0.632	0 0	13.5	38	0.355	11	
D 44 Lewis, Dave	6 4	2 7	8 11	0.421	3 4	3 1	6 5	0.545	14 16	0.467	0 0	10.5	30	0.350	10	
D 45 Murphy, Phil	6 4	7 3	13 7	0.650	7 3	7 2	14 5	0.737	27 12	0.692	0 0	15.5	39	0.397	10	
D 46 Trefzger, Ken	7 3	9 0	16 3	0.842	8 2	8 2	16 4	0.800	32 7	0.821	0 0	42.5	39	1.090	10	
D 47 Hansen, Josh	0 1	1 9	1 10	0.091	1 0	0 4	1 4	0.200	2 14	0.125	0 0	2.0	16	0.125	10	
<b>D5/ Sharky's Machine</b>	25 41	25 41	50 82	0.379	16 17	15 18	31 35	0.470	112 152	0.424	0 0	99.0	264	0.375		
D 50 Allison, Frank	5 3	5 3	10 6	0.625	4 3	3 5	7 8	0.467	17 14	0.548	0 0	19.5	31	0.629	8	
D 51 Bateman, Jimmy	3 7	6 4	9 11	0.450	4 6	5 4	9 10	0.474	18 21	0.462	0 0	17.5	39	0.449	10	
D 52 Borgia, Pete	5 5	2 7	7 12	0.368	5 5	5 5	10 10	0.500	17 22	0.436	0 0	11.0	39	0.282	10	
D 53 Barrett, Darren	2 9	3 8	5 17	0.227	5 3	3 6	8 9	0.471	13 26	0.333	0 0	10.0	39	0.256	11	
D 54 Fink, Scott	4 3	3 6	7 9	0.438	6 3	4 5	10 8	0.556	17 17	0.500	0 0	17.0	34	0.500	9	
D 55 Kruger, Lonny	4 4	4 5	8 9	0.471	5 6	6 5	11 11	0.500	19 20	0.487	0 0	14.0	39	0.359	11	
D 56 Fuller, Geoff	2 8	2 6	4 14	0.222	1 7	4 3	5 10	0.333	9 24	0.273	0 0	7.0	33	0.212	10	
D 57 Schaefer, Dan	0 2	0 2	0 4	0.000	2 1	0 3	2 4	0.333	2 8	0.200	0 0	3.0	10	0.300	3	
<b>D6/ Hump Day!</b>	27 38	30 36	57 74	0.435	12 21	18 15	30 36	0.455	117 146	0.445	6 0	93.5	263	0.356		
D 60 Rutton, Pete	4 7	4 7	8 14	0.364	2 9	7 5	9 14	0.391	17 28	0.378	1 0	8.5	45	0.189	11	
D 61 Deemer, Randy	5 7	7 4	12 11	0.522	6 5	6 4	12 9	0.571	24 20	0.545	1 0	34.5	44	0.784	11	
D 62 Baldwin, Randy	2 4	6 2	8 6	0.571	3 5	7 1	10 6	0.625	18 12	0.600	0 0	21.0	30	0.700	8	
D 63 Todd, Patrick	6 4	4 8	10 12	0.455	2 10	4 6	6 16	0.273	16 28	0.364	1 0	12.5	44	0.284	11	
D 64 Bush, Jim	1 5	2 2	3 7	0.300	2 2	3 3	5 5	0.500	8 12	0.400	1 0	2.5	20	0.125	6	
D 65 Warshawsky, Larry	6 6	4 7	10 13	0.435	5 6	6 5	11 11	0.500	21 24	0.467	1 0	4.5	45	0.100	10	
D 66 Ferguson, Travis	0 1	0 1	0 2	0.000	1 0	0 1	1 1	0.500	1 3	0.250	0 0	1.5	4	0.375	1	
D 67 Moore, Mark	3 4	3 5	6 9	0.400	3 5	3 5	6 10	0.375	12 19	0.387	1 0	8.5	31	0.274	8	
<b>D7/ Red-eye Rangers</b>	37 35	34 38	71 73	0.493	13 23	14 22	27 45	0.375	125 163	0.434	13 0	104.5	288	0.363		
D 70 Kunesch, Joe	6 3	1 3	7 6	0.538	1 7	0 3	1 10	0.091	8 16	0.333	1 0	8.5	24	0.354	11	
D 71 Rouse, Chuck	3 3	1 3	4 6	0.400	1 5	2 5	3 10	0.231	7 16	0.304	2 0	5.5	23	0.239	10	
D 72 Wilkinson, Charlie	1 5	0 5	1 10	0.091	0 0	1 5	1 5	0.167	2 15	0.118	0 0	2.0	17	0.118	11	
D 73 Mitchell, Bill	1 1	2 7	3 8	0.273	1 2	1 7	2 9	0.182	5 17	0.227	2 0	6.0	22	0.273	11	
D 74 Kirkpatrick, Scott	7 5	7 5	14 10	0.583	4 8	2 9	6 17	0.261	20 27	0.426	2 0	12.0	47	0.255	12	
D 75 Raper, Jeromie	4 5	3 4	7 9	0.438	4 6	5 5	9 11	0.450	16 20	0.444	2 0	14.5	36	0.403	11	
D 76 Hall, Steve	0 3	0 2	0 5	0.000	1 2	0 0	1 2	0.333	1 7	0.125	0 0	4.0	8	0.500	3	
D 77 Millican, Craig	4 5	6 4	10 9	0.526	2 8	3 6	5 14	0.263	15 23	0.395	2 0	4.0	38	0.105	10	
D 78 Jones, Grey	8 4	10 2	18 6	0.750	7 5	10 2	17 7	0.708	35 13	0.729	2 0	35.0	48	0.729	12	
D 79 Barnes, William	3 1	4 3	7 4	0.636	5 3	4 2	9 5	0.643	16 9	0.640	0 0	13.0	25	0.520	8	

	Singles 301	Singles Cricket	Singles Record	Singles Win %-age	Doubles Cricket	Doubles 501	Doubles Record	Doubles Win %-age	Sngls + Dbls Record	Sngls + Dbls Win %-age	Tiebreaker Ws	Tiebreaker Ls	All-Star Points	Games Played	All-Star Point Average	Matches Played
<b>E1/ Sofa Kings</b>	23 37	29 31	52 68	0.433	12 18	12 18	24 36	0.400	100 140	0.417	6 0	76.0	240	0.317		
E 10 Moore, Ken	5 5	3 6	8 11	0.421	1 7	6 5	7 12	0.368	15 23	0.395	1 0	10.0	38	0.263	10	
E 11 Alcon, Tony	4 5	6 2	10 7	0.588	3 5	2 8	5 13	0.278	15 20	0.429	1 0	13.5	35	0.386	8	
E 12 Groves, Phil	0 8	2 7	2 15	0.118	6 2	3 6	9 8	0.529	11 23	0.324	1 0	4.5	34	0.132	8	
E 13 Bozza, Doug	5 4	4 4	9 8	0.529	3 6	3 5	6 11	0.353	15 19	0.441	1 0	18.5	34	0.544	8	
E 14 Maley, Dave	3 7	6 3	9 10	0.474	4 4	4 3	8 7	0.533	17 17	0.500	1 0	10.5	34	0.309	9	
E 15 Keim, Roger	4 4	5 3	9 7	0.563	2 7	3 5	5 12	0.294	14 19	0.424	1 0	16.0	33	0.485	8	
E 16 Niver, Jim	2 4	1 5	3 9	0.250	2 4	2 3	4 7	0.364	7 16	0.304	0 0	1.0	23	0.043	6	
E 17 Ryan, Sean	0 0	2 1	2 1	0.667	3 1	1 1	4 2	0.667	6 3	0.667	0 0	2.0	9	0.222	4	
<b>E2/ Coaching Tom Seaver</b>	29 37	25 41	54 78	0.409	17 16	13 20	30 36	0.455	114 150	0.432	0 7	100.5	264	0.381		
E 20 Emerton, Eric	6 3	1 1	7 4	0.636	2 1	1 3	3 4	0.429	10 8	0.556	0 1	2.0	18	0.111	9	
E 21 Barletta, Phil	0 1	1 6	1 7	0.125	4 3	1 4	5 7	0.417	6 14	0.300	0 1	7.5	20	0.375	8	
E 22 Woodward, Dave	4 3	7 4	11 7	0.611	5 6	7 4	12 10	0.545	23 17	0.575	0 1	27.0	40	0.675	11	
E 23 Ejlali, Shervin	2 7	1 6	3 13	0.188	1 4	2 7	3 11	0.214	6 24	0.200	0 1	4.5	30	0.150	11	
E 24 Martin, Claude	1 2	0 6	1 8	0.111	1 3	2 2	3 5	0.375	4 13	0.235	0 0	5.5	17	0.324	7	
E 25 McMillan, Bill	2 7	1 7	3 14	0.176	3 4	1 0	4 4	0.500	7 18	0.280	0 0	5.0	25	0.200	9	
E 26 Hamer, Andrew	2 2	2 2	4 4	0.500	1 2	1 4	2 6	0.250	6 10	0.375	0 0	1.0	16	0.063	6	
E 27 Gallagher, Jim	7 2	8 2	15 4	0.789	8 2	3 6	11 8	0.579	26 12	0.684	0 1	31.0	38	0.816	10	
E 28 Turner, Kevin	3 6	1 4	4 10	0.286	5 4	5 5	10 9	0.526	14 19	0.424	0 1	12.0	33	0.364	10	
E 29 Gilbert, Geoff	2 4	3 3	5 7	0.417	4 3	3 5	7 8	0.467	12 15	0.444	0 1	5.0	27	0.185	9	
<b>E3/ Game of Throws</b>	37 29	32 34	69 63	0.523	13 20	18 15	31 35	0.470	131 133	0.496	0 0	95.0	264	0.360		
E 30 Bordeau, Eric	5 5	1 8	6 13	0.316	5 4	5 4	10 8	0.556	16 21	0.432	0 0	10.0	37	0.270	9	
E 31 Montesi, Chris	6 2	4 4	10 6	0.625	4 4	4 4	8 8	0.500	18 14	0.563	0 0	7.0	32	0.219	8	
E 32 Rudy, Jeff	8 3	11 1	19 4	0.826	7 4	5 6	12 10	0.545	31 14	0.689	0 0	33.5	45	0.744	11	
E 33 Smelik, Gene	7 7	5 6	12 13	0.480	4 9	9 4	13 13	0.500	25 26	0.490	0 0	16.0	51	0.314	11	
E 34 Smelik, Pat	7 3	8 2	15 5	0.750	2 10	6 5	8 15	0.348	23 20	0.535	0 0	15.5	43	0.360	10	
E 35 Jessup, Pete	0 0	0 0	0 0	---	0 1	0 0	0 1	0.000	0 1	0.000	0 0	0.0	1	0.000	1	
E 36 Reigher, Marty	1 3	0 1	1 4	0.200	0 1	1 2	1 3	0.250	2 7	0.222	0 0	0.0	9	0.000	3	
E 37 Crespo, Steve	3 6	3 12	6 18	0.250	4 7	6 5	10 12	0.455	16 30	0.348	0 0	13.0	46	0.283	11	
E 38 Pasquale, Joe	0 0	0 0	0 0	---	0 0	0 0	0 0	---	0 0	---	0 0	0.0	0	---	0	
<b>E4/ Shark Shooters</b>	33 33	22 44	55 77	0.417	14 19	10 23	24 42	0.364	103 161	0.390	16 8	76.0	264	0.288		
E 40 Stacy, Michelle	2 3	2 4	4 7	0.364	2 3	1 3	3 6	0.333	7 13	0.350	2 1	4.5	20	0.225	8	
E 41 Stacy, Rod	5 2	1 7	6 9	0.400	6 3	4 4	10 7	0.588	16 16	0.500	2 0	10.0	32	0.313	9	
E 42 Mitchell, Liz	5 4	3 4	8 8	0.500	4 3	3 5	7 8	0.467	15 16	0.484	2 1	11.0	31	0.355	9	
E 43 Munroe, Joe	5 4	2 6	7 10	0.412	5 1	0 5	5 6	0.455	12 16	0.429	2 1	11.0	28	0.393	9	
E 44 Mercer, Dave	4 6	2 4	6 10	0.375	2 8	1 8	3 16	0.158	9 26	0.257	2 1	13.5	35	0.386	11	
E 45 Schmitt, Jacquie	3 6	0 2	3 8	0.273	0 0	1 7	1 7	0.125	4 15	0.211	1 1	0.0	19	0.000	10	
E 46 Weimers, Drew	1 0	3 6	4 6	0.400	3 5	5 3	8 8	0.500	12 14	0.462	1 1	8.5	26	0.327	10	
E 47 Neff, Josh	0 0	2 3	2 3	0.400	1 3	1 2	2 5	0.286	4 8	0.333	2 1	1.0	12	0.083	6	
E 48 Taylor, Eric	2 4	2 2	4 6	0.400	3 4	0 4	3 8	0.273	7 14	0.333	1 0	3.5	21	0.167	8	
E 49 Bowman, Merrill	6 4	5 6	11 10	0.524	2 8	4 5	6 13	0.316	17 23	0.425	1 1	13.0	40	0.325	11	
<b>E5/ Inglourious Darters</b>	41 25	47 19	88 44	0.667	24 9	18 15	42 24	0.636	172 92	0.652	0 7	159.5	264	0.604		
E 50 Limerick, Jeremy	9 2	11 0	20 2	0.909	8 2	4 4	12 6	0.667	32 8	0.800	0 1	36.0	40	0.900	11	
E 51 Surber, Dave	8 3	8 3	16 6	0.727	8 3	7 3	15 6	0.714	31 12	0.721	0 1	33.5	43	0.779	11	
E 52 Balint, Joey	2 1	4 5	6 6	0.500	6 2	5 3	11 5	0.688	17 11	0.607	0 1	8.5	28	0.304	10	
E 53 Cefola, Anthony	1 4	3 1	4 5	0.444	3 5	3 2	6 7	0.462	10 12	0.455	0 1	5.5	22	0.250	8	
E 54 Gardner, Kenn	6 3	6 2	12 5	0.706	6 2	3 4	9 6	0.600	21 11	0.656	0 0	17.0	32	0.531	9	
E 55 Cosentino, Phil	5 2	1 3	6 5	0.545	1 1	4 4	5 5	0.500	11 10	0.524	0 1	8.0	21	0.381	8	
E 56 Kilsdonk, Kris	6 5	8 3	14 8	0.636	9 2	5 6	14 8	0.636	28 16	0.636	0 1	29.0	44	0.659	11	
E 57 Blackwelder, Deborah	4 5	6 2	10 7	0.588	7 1	5 4	12 5	0.706	22 12	0.647	0 1	22.0	34	0.647	9	
<b>E6/ Death Throw</b>	34 32	31 35	65 67	0.492	15 18	16 17	31 35	0.470	127 137	0.481	0 0	84.5	264	0.320		
E 60 Willis, Tolson	4 3	5 5	9 8	0.529	2 8	5 5	7 13	0.350	16 21	0.432	0 0	8.5	37	0.230	10	
E 61 Hogan, Neal	4 6	2 9	6 15	0.286	9 2	5 6	14 8	0.636	20 23	0.465	0 0	11.0	43	0.256	11	
E 62 Zimmerman, Mike	5 4	0 0	5 4	0.556	0 0	3 4	3 4	0.429	8 8	0.500	0 0	1.0	16	0.063	9	
E 63 Bosier, Sean	8 3	9 2	17 5	0.773	9 2	6 5	15 7	0.682	32 12	0.727	0 0	27.0	44	0.614	11	
E 64 Thompson, Ben	1 0	4 1	5 1	0.833	3 2	1 1	4 3	0.571	9 4	0.692	0 0	2.5	13	0.192	5	
E 65 Mathews, Alex	3 2	2 7	5 9	0.357	1 4	1 5	2 9	0.182	7 18	0.280	0 0	13.5	25	0.540	9	
E 66 Mathews, Dave	3 5	0 5	3 10	0.231	3 7	4 2	7 9	0.438	10 19	0.345	0 0	5.0	29	0.172	11	
E 67 Willis, Zack	5 5	7 4	12 9	0.571	2 9	6 2	8 11	0.421	20 20	0.500	0 0	11.5	40	0.288	11	
E 68 Knight, Rob	1 4	2 2	3 6	0.333	1 2	1 4	2 6	0.250	5 12	0.294	0 0	4.5	17	0.265	8	
<b>E7/ WINNAU</b>	31 35	42 24	73 59	0.553	19 14	27 6	46 20	0.697	165 99	0.625	0 0	145.0	264	0.549		
E 70 Roberts, Mike	1 3	7 3	8 6	0.571	8 2	7 2	15 4	0.789	23 10	0.697	0 0	21.0	33	0.636	11	
E 71 Kubel, Tom "Q"	5 4	3 4	8 8	0.500	5 2	4 1	9 3	0.750	17 11	0.607	0 0	10.5	28	0.375	8	
E 72 Kubel, Nicole	3 5	4 4	7 9	0.438	5 3	6 3	11 6	0.647	18 15	0.545	0 0	20.5	33	0.621	9	
E 73 Cruze, Michael	2 2	3 6	5 8	0.385	1 7	6 1	7 8	0.467	12 16	0.429	0 0	22.0	28	0.786	9	
E 74 Azevedo, Angelo	4 4	5 2	9 6	0.600	4 3	8 0	12 3	0.800	21 9	0.700	0 0	15.0	30	0.500	8	
E 75 Lawler, Rob	6 3	1 3	7 6	0.538	0 5	4 1	4 6	0.400	11 12	0.478	0 0	4.5	23	0.196	9	
E 76 Tufillaro, Lou	6 5	11 0	17 5	0.773	9 2	10 1	19 3	0.864	36 8	0.818	0 0	30.5	44	0.693	11	
E 77 Lueneburg, Randy	3 7	7 1	10 8	0.556	6 3	6 2	12 5	0.706	22 13	0.629	0 0	20.0	35	0.571	10	
E 78 Connell, Jamie	1 2	1 1	2 3	0.400	0 1	3 1	3 2	0.600	5 5	0.500	0 0	1.0	10	0.100	5	

	Singles 501	Singles Cricket	Singles Record	Singles Win %-age	Doubles Cricket	Doubles 501	Doubles Record	Doubles Win %-age	Sngls + Dbls Record	Sngls + Dbls Win %-age	Tiebreaker Ws	Tiebreaker Ls	All-Star Points	Games Played	All-Star Point Average	Matches Played
<b>F1/ Something Inappropriate</b>	36 30	34 32	70 62	0.530	20 13	17 16	37 29	0.561	144 120	0.545	0 10	123.0	264	0.466		
F 10 Haynes, Chris	2 0	2 1	4 1	0.800	0 2	1 1	1 3	0.250	5 4	0.556	0 1	6.5	9	0.722	3	
F 11 Ehrmann, Rob	2 4	4 5	6 9	0.400	6 1	5 4	11 5	0.688	17 14	0.548	0 1	17.0	31	0.548	11	
F 12 Schmaus, Darren	3 7	7 2	10 9	0.526	6 4	3 4	9 8	0.529	19 17	0.528	0 1	23.0	36	0.639	10	
F 13 Markham, Jared	6 3	0 2	6 5	0.545	1 3	4 5	5 8	0.385	11 13	0.458	0 1	3.0	24	0.125	10	
F 14 McNamara, Tim	3 2	7 2	10 4	0.714	7 2	5 3	12 5	0.706	22 9	0.710	0 1	32.0	31	1.032	9	
F 15 Ridgway, Matt	7 2	4 5	11 7	0.611	5 4	5 4	10 8	0.556	21 15	0.583	0 1	11.5	36	0.319	11	
F 16 Munsell, Jonathan	6 4	0 3	6 7	0.462	2 5	4 2	6 7	0.462	12 14	0.462	0 1	8.5	26	0.327	10	
F 17 Martin, Chris	3 6	1 1	4 7	0.364	2 0	4 2	6 2	0.750	10 9	0.526	0 1	0.0	19	0.000	9	
F 18 Chesson, LeRoy	3 2	7 4	10 6	0.625	5 4	2 4	7 8	0.467	17 14	0.548	0 1	16.0	31	0.516	11	
F 19 Chesson, Jessica	1 0	2 7	3 7	0.300	6 1	1 3	7 4	0.636	10 11	0.476	0 1	5.5	21	0.262	10	
<b>F2/ Coral Reefers</b>	37 29	28 38	65 67	0.492	16 17	14 19	30 36	0.455	125 139	0.473	0 0	88.0	264	0.333		
F 20 Jarvah, Sean	3 3	1 6	4 9	0.308	4 2	2 5	6 7	0.462	10 16	0.385	0 0	8.0	26	0.308	8	
F 21 Colton, Mitch	3 3	2 2	5 5	0.500	4 2	2 3	6 5	0.545	11 10	0.524	0 0	2.0	21	0.095	7	
F 22 Patskoski, Jason	8 1	3 6	11 7	0.611	5 5	6 2	11 7	0.611	22 14	0.611	0 0	23.0	36	0.639	10	
F 23 Carroll, Josh	3 7	8 2	11 9	0.550	6 4	3 6	9 10	0.474	20 19	0.513	0 0	20.5	39	0.526	10	
F 24 Gardner, Kyle	5 2	3 5	8 7	0.533	2 5	3 1	5 6	0.455	13 13	0.500	0 0	11.5	26	0.442	8	
F 25 Smith, Van	7 2	4 6	11 8	0.579	4 5	3 4	7 9	0.438	18 17	0.514	0 0	8.5	35	0.243	10	
F 26 Roseman, Sean	7 3	4 6	11 9	0.550	3 5	3 6	6 11	0.353	17 20	0.459	0 0	9.0	37	0.243	10	
F 27 Cullen, Pat	0 1	0 1	0 2	0.000	0 1	0 5	0 6	0.000	0 8	0.000	0 0	0.0	8	0.000	5	
F 28 Britt, Jake	1 6	3 3	4 9	0.308	4 4	3 4	7 8	0.467	11 17	0.393	0 0	5.5	28	0.196	9	
F 29 Sedgewick, Jim	0 1	0 1	0 2	0.000	0 1	3 2	3 3	0.500	3 5	0.375	0 0	0.0	8	0.000	5	
<b>F3/ Don't Hit The Scorekeeper</b>	31 41	35 37	66 78	0.458	18 18	23 13	41 31	0.569	148 140	0.514	4 0	90.5	288	0.314		
F 30 Knight, Romuald	7 5	5 6	12 11	0.522	5 6	7 4	12 10	0.545	24 21	0.533	1 0	9.5	45	0.211	12	
F 31 Bohn, Andy	4 7	1 6	5 13	0.278	3 5	8 3	11 8	0.579	16 21	0.432	0 0	7.5	37	0.203	11	
F 32 Smith, Ron "Captain"	1 4	1 2	2 6	0.250	3 1	1 2	4 3	0.571	6 9	0.400	0 0	0.0	15	0.000	5	
F 33 Vick, Justin	6 5	9 2	15 7	0.682	5 6	10 1	15 7	0.682	30 14	0.682	1 0	29.5	44	0.670	11	
F 34 Shearin, Phillip	0 5	8 4	8 9	0.471	7 6	7 4	14 10	0.583	22 19	0.537	1 0	26.0	41	0.634	11	
F 35 Nettesheim, Doug	7 3	4 5	11 8	0.579	5 3	5 5	10 8	0.556	21 16	0.568	0 0	5.5	37	0.149	10	
F 36 Seltzer, Josh	2 5	2 6	4 11	0.267	2 3	3 3	5 6	0.455	9 17	0.346	0 0	2.5	26	0.096	7	
F 37 Robertson, Chris	4 7	5 6	9 13	0.409	6 6	5 4	11 10	0.524	20 23	0.465	1 0	10.0	43	0.233	11	
<b>F4/ Plumber's Quacks</b>	26 40	21 45	47 85	0.356	7 26	8 25	15 51	0.227	77 187	0.292	0 0	37.0	264	0.140		
F 40 Carawon, Bob	0 11	0 7	0 18	0.000	0 8	1 6	1 14	0.067	1 32	0.030	0 0	0.0	33	0.000	8	
F 41 Peers, Martin	1 8	1 7	2 15	0.118	3 4	4 5	7 9	0.438	9 24	0.273	0 0	11.5	33	0.348	8	
F 42 Ellis, Tim	8 1	6 4	14 5	0.737	3 7	3 7	6 14	0.300	20 19	0.513	0 0	8.5	39	0.218	9	
F 43 Schoch, Adam	5 1	4 2	9 3	0.750	2 5	1 6	3 11	0.214	12 14	0.462	0 0	4.5	26	0.173	6	
F 44 Carawon, Harris	5 4	4 6	9 10	0.474	3 7	1 8	4 15	0.211	13 25	0.342	0 0	5.0	38	0.132	9	
F 45 Lalino, Steve	4 5	6 4	10 9	0.526	3 7	4 6	7 13	0.350	17 22	0.436	0 0	5.0	39	0.128	9	
F 46 Yost, Kayla	3 6	0 9	3 15	0.167	0 9	1 7	1 16	0.059	4 31	0.114	0 0	0.0	35	0.000	9	
F 47 Jeffries, Tom	0 4	0 6	0 10	0.000	0 5	1 5	1 10	0.091	1 20	0.048	0 0	2.5	21	0.119	6	
F 48 Van Olst, Jason	0 0	0 0	0 0	---	0 0	0 0	0 0	---	0 0	---	0 0	0.0	0	---	0	
<b>xx-F5/ Chatham Street Elite</b>	0 0	0 0	0 0	---	0 0	0 0	0 0	---	0 0	---	0 0	0.0	0	---	0	
F 50 Lefebvre, C.J.	0 0	0 0	0 0	---	0 0	0 0	0 0	---	0 0	---	0 0	0.0	0	---	0	
F 51 Daniels, Chris	0 0	0 0	0 0	---	0 0	0 0	0 0	---	0 0	---	0 0	0.0	0	---	0	
F 52 Elekonich, Amy	0 0	0 0	0 0	---	0 0	0 0	0 0	---	0 0	---	0 0	0.0	0	---	0	
<b>F6/ Show Me Your Tips</b>	37 29	32 34	69 63	0.523	19 14	17 16	36 30	0.545	141 123	0.534	0 0	107.5	264	0.407		
F 60 Powell, Lee	8 3	6 5	14 8	0.636	7 4	6 5	13 9	0.591	27 17	0.614	0 0	27.0	44	0.614	11	
F 61 Bialaszewski, Rich	7 3	8 2	15 5	0.750	4 6	6 4	10 10	0.500	25 15	0.625	0 0	23.0	40	0.575	10	
F 62 Lane, Bob	4 5	4 5	8 10	0.444	6 4	5 4	11 8	0.579	19 18	0.514	0 0	17.5	37	0.473	9	
F 63 Bushman, Brad	4 3	6 1	10 4	0.714	7 1	3 6	10 7	0.588	20 11	0.645	0 0	16.0	31	0.516	9	
F 64 Freimark, Thomas	2 4	3 6	5 10	0.333	4 4	3 4	7 8	0.467	12 18	0.400	0 0	5.5	30	0.183	9	
F 65 Harris, Layne	2 4	0 5	2 9	0.182	2 0	4 0	6 0	1.000	8 9	0.471	0 0	3.5	17	0.206	6	
F 66 Hall, Mike	3 6	0 6	3 12	0.200	3 5	4 5	7 10	0.412	10 22	0.313	0 0	7.0	32	0.219	9	
F 67 Lichty, Ben	1 1	1 1	2 2	0.500	1 2	0 2	1 4	0.200	3 6	0.333	0 0	2.0	9	0.222	4	
F 68 Fournier, Chris	6 0	4 3	10 3	0.769	4 2	3 2	7 4	0.636	17 7	0.708	0 0	6.0	24	0.250	7	
<b>F7/ Wayne Gretzky</b>	26 40	39 27	65 67	0.492	14 19	12 21	26 40	0.394	117 147	0.443	0 0	87.0	264	0.330		
F 70 Wilson, Misty	2 9	0 0	2 9	0.182	0 0	2 8	2 8	0.200	4 17	0.190	0 0	0.0	21	0.000	11	
F 71 Wilson, Jonathan	0 0	7 4	7 4	0.636	7 4	5 6	12 10	0.545	19 14	0.576	0 0	14.5	33	0.439	11	
F 72 Gaines, Lauren	1 10	0 7	1 17	0.056	2 5	1 7	3 12	0.200	4 29	0.121	0 0	2.0	33	0.061	11	
F 73 Gaines, Bryan	3 8	5 6	8 14	0.364	3 8	5 5	8 13	0.381	16 27	0.372	0 0	9.5	43	0.221	11	
F 74 Rigert, Joe, Sr.	10 1	10 1	20 2	0.909	7 4	5 5	12 9	0.571	32 11	0.744	0 0	26.5	43	0.616	11	
F 75 Rigert, Joe, Jr.	5 2	6 1	11 3	0.786	2 5	1 2	3 7	0.300	14 10	0.583	0 0	7.0	24	0.292	7	
F 76 Therrien, Dan	4 7	7 4	11 11	0.500	4 7	2 7	6 14	0.300	17 25	0.405	0 0	16.5	42	0.393	11	
F 77 Dugger, Larry	1 3	4 4	5 7	0.417	3 5	3 2	6 7	0.462	11 14	0.440	0 0	11.0	25	0.440	8	
<b>F8/ Bull Hunters</b>	41 25	45 21	86 46	0.652	23 10	26 7	49 17	0.742	184 80	0.697	0 0	136.5	264	0.517		
F 80 Bumpass, Mike	3 7	11 0	14 7	0.667	8 3	8 2	16 5	0.762	30 12	0.714	0 0	27.5	42	0.655	11	
F 81 Jefferys, Lee	11 0	10 1	21 1	0.955	10 1	10 0	20 1	0.952	41 2	0.953	0 0	28.0	43	0.651	11	
F 82 White, Vic	7 3	10 0	17 3	0.850	6 4	9 0	15 4	0.789	32 7	0.821	0 0	32.0	39	0.821	10	
F 83 O'Connell, Doug	6 2	4 3	10 5	0.667	1 1	7 3	8 4	0.667	18 9	0.667	0 0	7.0	27	0.259	11	
F 84 Sosebee, Keith	0 2	1 6	1 8	0.111	4 4	1 2	5 6	0.455	6 14	0.300	0 0	5.5	20	0.275	8	
F 85 Blanchard, Jeff	5 5	0 3	5 8	0.385	7 3	3 2	10 5	0.667	15 13	0.536	0 0	4.0	28	0.143	10	
F 86 Talbot, Chris	2 2	4 2	6 4	0.600	0 3	6 3	6 6	0.500	12 10	0.545	0 0	5.0	22	0.227	9	
F 87 Goodwin, Kody	7 4	5 6	12 10	0.545	10 1	8 2	18 3	0.857	30 13	0.698	0 0	27.5	43	0.640	11	

		Singles 301		Singles Cricket		Singles Record		Singles Win %age		Doubles Cricket		Doubles 501		Doubles Record		Doubles Win %age		Sngls + Dbls Record		Sngls + Dbls Win %age		Tiebreaker Ws		Tiebreaker Ls		All-Star Points		Games Played		All-Star Point Average		Matches Played	
<b>G1/ Dart Buddies</b>		36	30	18	48	54	78	0.409	14	19	16	17	30	36	0.455	114	150	0.432	20	6	86.0	264	0.326										
G 10	Watson, Jeff, Sr.	7	4	4	7	11	11	0.500	5	6	7	4	12	10	0.545	23	21	0.523	3	1	25.5	44	0.580	11									
G 11	Watson, Ruth	3	6	2	6	5	12	0.294	4	5	5	4	9	9	0.500	14	21	0.400	3	1	11.5	35	0.329	10									
G 12	Watson, Emily	4	5	0	5	4	10	0.286	3	6	5	5	8	11	0.421	12	21	0.364	3	1	2.0	33	0.061	10									
G 13	Massengill, Devin	7	5	3	8	10	13	0.435	1	9	2	8	3	17	0.150	13	30	0.302	3	1	9.0	43	0.209	11									
G 14	Gower, Jeremy	8	3	6	5	14	8	0.636	7	4	6	5	13	9	0.591	27	17	0.614	3	1	19.0	44	0.432	11									
G 15	Andersen, Nancy	5	3	1	10	6	13	0.316	5	6	4	6	9	12	0.429	15	25	0.375	3	1	14.0	40	0.350	11									
G 16	Andersen, Dave	2	4	2	7	4	11	0.267	3	2	3	2	6	4	0.600	10	15	0.400	2	0	5.0	25	0.200	8									
<b>G2/ Walking That Wire</b>		43	23	32	34	75	57	0.568	19	14	20	13	39	27	0.591	153	111	0.580	0	10	101.0	264	0.383										
G 20	Bowen, Andy	9	1	5	3	14	4	0.778	7	2	6	2	13	4	0.765	27	8	0.771	0	1	21.0	35	0.600	10									
G 21	White, John	6	5	8	2	14	7	0.667	4	6	7	3	11	9	0.550	25	16	0.610	0	1	22.0	41	0.537	11									
G 22	Prosser, Brad	4	4	1	2	5	6	0.455	3	2	3	6	6	8	0.429	11	14	0.440	0	1	7.5	25	0.300	11									
G 23	Wissinger, Wes	8	2	5	3	13	5	0.722	8	2	7	2	15	4	0.789	28	9	0.757	0	1	17.5	37	0.473	11									
G 24	Kyle, Mike	2	3	2	3	4	6	0.400	4	1	2	4	6	5	0.545	10	11	0.476	0	1	6.5	21	0.310	9									
G 25	Williams, Kelsey	2	2	0	5	2	7	0.222	0	1	3	2	3	3	0.500	5	10	0.333	0	1	0.0	15	0.000	8									
G 26	Ferri, Chris	1	1	2	3	3	4	0.429	2	3	2	1	4	4	0.500	7	8	0.467	0	1	3.0	15	0.200	8									
G 27	Port, Brian	1	1	1	6	2	7	0.222	2	3	3	3	5	6	0.455	7	13	0.350	0	1	4.5	20	0.225	8									
G 28	Dubose, Chris	4	3	1	4	5	7	0.417	3	5	4	1	7	6	0.538	12	13	0.480	0	1	4.0	25	0.160	10									
G 29	Stark, Parker	6	1	7	3	13	4	0.765	5	3	3	2	8	5	0.615	21	9	0.700	0	1	15.0	30	0.500	10									
<b>G3/ Is It In?</b>		32	34	39	27	71	61	0.538	18	15	15	18	33	33	0.500	137	127	0.519	7	7	89.0	264	0.337										
G 30	Cornell, Blaine	5	3	2	4	7	7	0.500	2	1	3	3	5	4	0.556	12	11	0.522	1	1	1.0	23	0.043	8									
G 31	Barlow, Brian	5	3	8	2	13	5	0.722	7	3	2	5	9	8	0.529	22	13	0.629	1	1	15.0	35	0.429	10									
G 32	Barbour, Bryan	1	4	3	1	4	5	0.444	2	2	1	4	3	6	0.333	7	11	0.389	0	0	3.5	18	0.194	5									
G 33	Metivier, Sam	4	4	0	3	4	7	0.364	2	6	3	4	5	10	0.333	9	17	0.346	0	1	8.0	26	0.308	9									
G 34	Smith, Jon	3	5	6	3	9	8	0.529	4	4	4	3	8	7	0.533	17	15	0.531	1	1	7.5	32	0.234	9									
G 35	Millius, Mike	2	3	5	4	7	7	0.500	3	5	4	5	7	10	0.412	14	17	0.452	1	1	10.5	31	0.339	10									
G 36	Murphy, Tom	3	5	5	6	8	11	0.421	7	3	6	6	13	9	0.591	21	20	0.512	1	1	13.5	41	0.329	11									
G 37	Musser, Dylan	8	2	9	1	17	3	0.850	5	5	4	3	9	8	0.529	26	11	0.703	1	1	25.0	37	0.676	10									
G 38	Johnson, Steve	1	5	1	3	2	8	0.200	4	1	3	3	7	4	0.636	9	12	0.429	1	0	5.0	21	0.238	7									
<b>G4/ Bulls Up!</b>		33	33	42	24	75	57	0.568	24	9	17	16	41	25	0.621	157	107	0.595	0	0	99.5	264	0.377										
G 40	Massey, Amy	4	6	3	5	7	11	0.389	2	6	2	3	4	9	0.308	11	20	0.355	0	0	6.5	31	0.210	11									
G 41	Butterworth, Jim	7	4	11	0	18	4	0.818	10	1	9	2	19	3	0.864	37	7	0.841	0	0	33.5	44	0.761	11									
G 42	Butterworth, Dan	6	5	9	2	15	7	0.682	8	2	7	4	15	6	0.714	30	13	0.698	0	0	12.5	43	0.291	11									
G 43	Frederick, Karl	6	4	8	3	14	7	0.667	9	2	6	5	15	7	0.682	29	14	0.674	0	0	23.5	43	0.547	11									
G 44	Block, Marc	4	5	2	5	6	10	0.375	7	2	3	5	10	7	0.588	16	17	0.485	0	0	4.5	33	0.136	9									
G 45	Powell, Andy	1	1	6	4	7	5	0.583	6	4	5	6	11	10	0.524	18	15	0.545	0	0	9.0	33	0.273	11									
G 46	Cochran, Matt	1	7	0	3	1	10	0.091	1	1	1	4	2	5	0.286	3	15	0.167	0	0	1.5	18	0.083	8									
G 47	O'Toole, Mike	4	1	3	2	7	3	0.700	5	0	1	3	6	3	0.667	13	6	0.684	0	0	8.5	19	0.447	5									
<b>G5/ Chalker's Nightmare</b>		29	37	35	31	64	68	0.485	13	20	16	17	29	37	0.439	122	142	0.462	0	13	81.0	264	0.307										
G 50	Kincaid, Lisa	1	1	0	2	1	3	0.250	0	0	0	1	0	1	0.000	1	4	0.200	0	1	2.0	5	0.400	2									
G 51	Brownd, Anthony	7	4	9	2	16	6	0.727	6	5	6	5	12	10	0.545	28	16	0.636	0	2	18.0	44	0.409	11									
G 52	Boutieller, Tina	4	7	5	5	9	12	0.429	3	7	5	6	8	13	0.381	17	25	0.405	0	2	7.5	42	0.179	11									
G 53	Moulden, Jeremy	4	7	7	4	11	11	0.500	5	6	8	3	13	9	0.591	24	20	0.545	0	2	24.5	44	0.557	11									
G 54	Ball, Pat	6	4	9	2	15	6	0.714	5	6	6	5	11	11	0.500	26	17	0.605	0	2	18.5	43	0.430	11									
G 55	Boutieller, Nick	5	6	3	6	8	12	0.400	3	6	3	5	6	11	0.353	14	23	0.378	0	2	6.0	37	0.162	10									
G 56	Berman, Brian	0	1	1	1	1	2	0.333	2	4	1	4	3	8	0.273	4	10	0.286	0	1	2.0	14	0.143	6									
G 57	Coogan, Beth	2	6	0	6	2	12	0.143	1	4	3	4	4	8	0.333	6	20	0.231	0	1	0.0	26	0.000	10									
G 58	Harper, C.E.	0	0	0	0	0	0	---	0	0	0	0	0	0	---	0	0	---	0	0	0.0	0	---	0									
G 59	Nelson, Shane	0	1	1	3	1	4	0.200	1	2	0	1	1	3	0.250	2	7	0.222	0	0	2.5	9	0.278	4									
<b>G6/ Irish Ton</b>		30	36	38	28	68	64	0.515	16	17	17	16	33	33	0.500	134	130	0.508	13	13	95.0	264	0.360										
G 60	Cominole, Jeremy	4	6	7	3	11	9	0.550	6	4	7	2	13	6	0.684	24	15	0.615	2	2	12.5	39	0.321	10									
G 61	Bowser, Brian	5	6	7	3	12	9	0.571	7	4	7	4	14	8	0.636	26	17	0.605	2	2	21.5	43	0.500	11									
G 62	Logan, Pete	0	1	1	3	1	4	0.200	0	1	0	2	0	3	0.000	1	7	0.125	1	1	0.0	8	0.000	4									
G 63	Fox, Chris	5	6	7	2	12	8	0.600	7	4	7	3	14	7	0.667	26	15	0.634	2	2	18.0	41	0.439	11									
G 64	Roszbach, Mark	7	3	9	1	16	4	0.800	6	4	7	3	13	7	0.650	29	11	0.725	2	1	33.5	40	0.838	10									
G 65	Hiltbrunner, Sherry	3	5	3	4	6	9	0.400	2	5	1	5	3	10	0.231	9	19	0.321	2	2	4.0	28	0.143	8									
G 66	Perkins, Heath	5	2	2	3	7	5	0.583</																									

	Singles		Singles		Singles		Singles Win		Doubles		Doubles		Doubles Win		Sngls + Dbls		Sngls + Dbls		Tiebreaker Ws		Tiebreaker Ls		All-Star		Games Played		All-Star Point		Matches	
	301	301	Criquet	Criquet	Record	Record	%-age	%-age	Criquet	Criquet	501	501	Record	Record	%-age	%-age	Win	Win	%-age	%-age	Points	Points	Points	Points	Average	Average	Played	Played		
H1/ All About That Bull	29	41	33	37	62	78	0.443	0.443	16	20	20	16	36	36	0.500	0.500	134	150	0.472	0.472	0	0	71.5	284	0.252	0.252				
H 10 Voorhees, Cindy	4	8	5	9	9	17	0.346	0.346	4	9	7	6	11	15	0.423	0.423	20	32	0.385	0.385	0	0	12.0	52	0.231	0.231	12			
H 11 Gould, Craig	5	4	5	4	10	8	0.556	0.556	2	7	6	4	8	11	0.421	0.421	18	19	0.486	0.486	0	0	5.5	37	0.149	0.149	8			
H 12 Shepard, Missy	6	8	6	9	12	17	0.414	0.414	7	8	10	5	17	13	0.567	0.567	29	30	0.492	0.492	0	0	14.0	59	0.237	0.237	12			
H 13 Day, Dillon	0	1	0	1	0	2	0.000	0.000	1	0	1	0	2	0	1.000	1.000	2	2	0.500	0.500	0	0	1.0	4	0.250	0.250	1			
H 14 Miller, Lloyd	4	8	4	4	8	12	0.400	0.400	5	4	3	6	8	10	0.444	0.444	16	22	0.421	0.421	0	0	12.0	38	0.316	0.316	8			
H 15 Peterson, Eric	3	4	4	4	7	8	0.467	0.467	4	4	3	5	7	9	0.438	0.438	14	17	0.452	0.452	0	0	9.0	31	0.290	0.290	7			
H 16 Tyler, Rob	2	5	1	5	3	10	0.231	0.231	3	5	5	3	8	8	0.500	0.500	11	18	0.379	0.379	0	0	3.0	29	0.103	0.103	7			
H 17 Holmes, Joseph	5	3	8	1	13	4	0.765	0.765	6	3	5	3	11	6	0.647	0.647	24	10	0.706	0.706	0	0	15.0	34	0.441	0.441	8			
H 18 Smith, Scott	0	0	0	0	0	0	---	---	0	0	0	0	0	0	---	---	0	0	---	---	0	0	0.0	0	---	---	0			
H2/ Chalk It Up	32	34	27	39	59	73	0.447	0.447	14	19	10	23	24	42	0.364	0.364	107	157	0.405	0.405	0	0	59.5	264	0.225	0.225				
H 20 McNamara, Ken	7	4	5	6	12	10	0.545	0.545	8	4	4	7	12	11	0.522	0.522	24	21	0.533	0.533	0	0	15.0	45	0.333	0.333	11			
H 21 Lawrence, Jonathan	0	2	1	1	1	3	0.250	0.250	2	1	1	2	3	3	0.500	0.500	4	6	0.400	0.400	0	0	5.5	10	0.550	0.550	4			
H 22 Coggins, Leath	5	6	0	8	5	14	0.263	0.263	1	4	3	5	4	9	0.308	0.308	9	23	0.281	0.281	0	0	2.0	32	0.063	0.063	10			
H 23 Morlando, Jim	1	5	0	7	1	12	0.077	0.077	3	4	1	5	4	9	0.308	0.308	5	21	0.192	0.192	0	0	7.0	26	0.269	0.269	7			
H 24 Crawford, Neal	4	4	3	5	7	9	0.438	0.438	2	5	1	5	3	10	0.231	0.231	10	19	0.345	0.345	0	0	9.5	29	0.328	0.328	8			
H 25 Owen, Hal	8	3	9	2	17	5	0.773	0.773	4	7	3	9	7	16	0.304	0.304	24	21	0.533	0.533	0	0	12.5	45	0.278	0.278	11			
H 26 Prater, Brittani	5	6	8	4	13	10	0.565	0.565	5	5	4	4	9	9	0.500	0.500	22	19	0.537	0.537	0	0	5.5	41	0.134	0.134	11			
H 27 Zarrelli, Karen	2	4	1	6	3	10	0.231	0.231	3	8	3	9	6	17	0.261	0.261	9	27	0.250	0.250	0	0	2.5	36	0.069	0.069	11			
H3/ Ballistic Behavior	32	34	34	32	66	66	0.500	0.500	17	16	17	16	34	32	0.515	0.515	134	130	0.508	0.508	0	0	91.5	264	0.347	0.347				
H 30 Phillips, Britt	2	5	1	4	3	9	0.250	0.250	0	2	1	5	1	7	0.125	0.125	4	16	0.200	0.200	0	0	6.5	20	0.325	0.325	8			
H 31 Phillips, Josh	6	5	5	5	11	10	0.524	0.524	7	3	5	5	12	8	0.600	0.600	23	18	0.561	0.561	0	0	14.5	41	0.354	0.354	11			
H 32 Hayward, Simon	4	6	4	3	8	9	0.471	0.471	3	2	5	2	8	4	0.667	0.667	16	13	0.552	0.552	0	0	8.0	29	0.276	0.276	10			
H 33 Hayward, Georgia	7	3	5	4	12	7	0.632	0.632	3	7	5	3	8	10	0.444	0.444	20	17	0.541	0.541	0	0	12.0	37	0.324	0.324	10			
H 34 Shirey, Anthony	8	1	7	3	15	4	0.789	0.789	7	3	4	4	11	7	0.611	0.611	26	11	0.703	0.703	0	0	18.0	37	0.486	0.486	10			
H 35 Howell, John	0	3	2	4	2	7	0.222	0.222	0	4	0	3	0	7	0.000	0.000	2	14	0.125	0.125	0	0	2.5	16	0.156	0.156	6			
H 36 McEwen, William	1	8	6	5	7	13	0.350	0.350	8	3	7	3	15	6	0.714	0.714	22	19	0.537	0.537	0	0	17.5	41	0.427	0.427	11			
H 37 Letsch, Dempsey	1	1	0	2	1	3	0.250	0.250	3	6	5	4	8	10	0.444	0.444	9	13	0.409	0.409	0	0	1.5	22	0.068	0.068	9			
H 38 Fisher, Jessie	3	2	4	2	7	4	0.636	0.636	3	2	2	3	5	5	0.500	0.500	12	9	0.571	0.571	0	0	11.0	21	0.524	0.524	7			
H4/ Brown's Bombers	33	32	35	30	68	62	0.523	0.523	14	19	16	17	30	36	0.455	0.455	128	134	0.489	0.489	0	0	59.0	262	0.225	0.225				
H 40 Suan, John	6	5	8	3	14	8	0.636	0.636	6	5	6	7	12	12	0.500	0.500	26	20	0.565	0.565	0	0	9.0	46	0.196	0.196	11			
H 41 Davis, Luke	8	1	7	3	15	4	0.789	0.789	6	4	4	5	10	9	0.526	0.526	25	13	0.658	0.658	0	0	18.5	38	0.487	0.487	10			
H 42 Casey, Kevin	1	4	4	1	5	5	0.500	0.500	3	3	3	3	6	6	0.500	0.500	11	11	0.500	0.500	0	0	6.0	22	0.273	0.273	6			
H 43 Huffman, Inky	1	2	1	5	2	7	0.222	0.222	0	7	3	5	3	12	0.200	0.200	5	19	0.208	0.208	0	0	5.0	24	0.208	0.208	9			
H 44 Murphy, James	4	7	7	4	11	11	0.500	0.500	4	7	6	4	10	11	0.476	0.476	21	22	0.488	0.488	0	0	12.0	43	0.279	0.279	10			
H 45 Murphy, Michelle	4	9	1	7	5	16	0.238	0.238	2	7	4	4	6	11	0.353	0.353	11	27	0.289	0.289	0	0	1.0	38	0.026	0.026	10			
H 46 Strickland, Andrew	6	0	6	0	12	0	1.000	1.000	4	1	3	1	7	2	0.778	0.778	19	2	0.905	0.905	0	0	4.0	21	0.190	0.190	6			
H 47 Annon, Harry	3	4	1	7	4	11	0.267	0.267	3	4	3	5	6	9	0.400	0.400	10	20	0.333	0.333	0	0	3.5	30	0.117	0.117	7			
H5/ Tips & Shafts	25	46	27	44	52	90	0.366	0.366	17	19	15	21	32	40	0.444	0.444	116	170	0.406	0.406	6	0	81.0	286	0.283	0.283				
H 50 Borgna, Denise	5	6	2	10	7	16	0.304	0.304	6	6	7	6	13	12	0.520	0.520	20	28	0.417	0.417	1	0	1.5	48	0.031	0.031	11			
H 51 Borgna, Andrew	3	10	8	4	11	14	0.440	0.440	6	5	5	5	11	10	0.524	0.524	22	24	0.478	0.478	1	0	27.5	46	0.598	0.598	12			
H 52 Spencer, Kenny	6	7	5	7	11	14	0.440	0.440	6	7	6	8	12	15	0.444	0.444	23	29	0.442	0.442	1	0	13.5	52	0.260	0.260	12			
H 53 Prusisz, Mike	0	0	0	0	0	0	---	---	0	0	0	0	0	0	---	---	0	0	---	---	0	0	0.0	0	---	---	0			
H 54 Thaxter, Norm	2	9	3	10	5	19	0.208	0.208	5	7	4	8	9	15	0.375	0.375	14	34	0.292	0.292	1	0	11.0	48	0.229	0.229	11			
H 55 Garner, Annette	3	7	1	10	4	17	0.190	0.190	6	6	4	8	10	14	0.417	0.417	14	31	0.311	0.311	1	0	4.5	45	0.100	0.100	11			
H 56 Thompkins, Charles	6	7	8	3	14	10	0.583	0.583	5	7	4	7	9	14	0.391	0.391	23	24	0.489	0.489	1	0	23.0	47	0.489	0.489	11			
H6/ Why So Serious?	45	27	55	17	100	44	0.694	0.694	32	4	26	10	58	14	0.806	0.806	216	72	0.750	0.750	0	0	104.0	288	0.361	0.361				
H 60 Cannizzaro, Anthony	7	3	9	1	16	4	0.800	0.800	8	1	6	1	14	2	0.875	0.875	30	6	0.833	0.833	0	0	20.5	36	0.569	0.569	11			
H 61 Havens, Lincoln	8	3	6	2	14	5	0.737	0.737	8	3	6	3	14	6	0.700	0.700	28	11	0.718	0.718	0	0	9.5	39	0.244	0.244	11			
H 62 Leonard, Bill	7	4	9	3	16	7	0.696	0.696	10	1	7	2	17	3	0.850	0.850	33	10	0.767	0.767	0	0	17.5	43	0.407	0.407	12			
H 63 Havens, Matt	8	4	10	1	18	5	0.783	0.783	10	1	8	2	18	3	0.857	0.857	36	8	0.818	0.818	0	0	19.0	44	0.432	0.432	12			
H 64 Triggiano, Andrew	7	4	7	2	14	6	0.700	0.700	8	0	7	5	15	5	0.750	0.750	29	11												